ANNUAL REPORT

of the

OFFICE OF THE INDEPENDENT ADMINISTRATOR

of the

KAISER FOUNDATION HEALTH PLAN, INC. MANDATORY ARBITRATION SYSTEM

for

DISPUTES WITH HEALTH PLAN MEMBERS

January 1, 2012 - December 31, 2012

REPORT SUMMARY

This is the annual report the Office of the Independent Administrator (OIA) for 2012. It discusses the arbitration system between Kaiser Foundation Health Plan and its affiliated groups of physicians and hospitals (collectively Kaiser) and its members. Since 1999, the OIA has administered such arbitrations. Sharon Oxborough is the Independent Administrator. From the data and analyses in this report, readers may gauge how well the OIA system meets its goals of providing arbitration that is fair, timely, lower in cost than litigation, and protective of the privacy of the parties. In brief:

- Since 2002, the number of demands for arbitration has declined. In 2012, the OIA received 649 demands, a decline of 4% from the prior year.
- In approximately 25 percent of the cases, the claimants do not have attorneys.
- Cases closed, on average, in less than 12 months; hearings complete, on average, in less than 19 months.
- Three-quarters of the cases closed through action by the parties (settlement, withdrawal, or abandonment) while the other quarter were decided by the neutral arbitrator (after a hearing, summary judgment, or dismissal).
- With the consent of claimants, Kaiser paid the neutral arbitrators' fees in 90% of the cases.
- Parties who responded expressed satisfaction with the neutral arbitrators and would recommend them to others, with an average of 4.4 on a 5 point scale.
- Over 50% of the responding parties and attorneys reported that the OIA administered arbitration system was better than going to court, another 38% reported that it was the same, 9% reported it was worse.

These and other factors are discussed in greater detail below and in the report.

¹Kaiser has arbitrated disputes with its California members since 1971. In the 1997 *Engalla* case, the California courts criticized Kaiser's arbitration system, saying that it fostered too much delay in the handling of members' demands and should not be self-administered.

Status of Arbitration Demands

The total number of demands for arbitration declined by 28 (4%) from the previous year. Almost all of the claims were for medical malpractice. About 25% of claimants were not represented by counsel.

- 1. Number of Demands for Arbitration. The number of demands continued to decline in 2012, when the OIA received 649 demands. This is 28 (4%) fewer than the OIA received in 2011. See pages 9 and 44.
- 2. Types of Claims. Ninety-five percent of the OIA administered cases in 2012 involved allegations of medical malpractice. Slightly more than 1% presented benefit and coverage allegations. Lien cases made up less than 2%. The remaining cases were based on allegations of premises liability and other torts. The percentage of cases involving medical malpractice allegations has been consistent since the OIA began operations. See pages 10 and 46. Because lien cases differ significantly from cases brought by members, the statistics in this summary, and most of the statistics in the report, exclude lien cases. They are reported separately in Section IX.
- **3. Proportion of Claimants Without Attorneys.** A quarter of the claimants in 2012 were not represented by counsel. See pages 11 and 46.

How Cases Closed

The purpose of an arbitration is to resolve a claim. The parties themselves resolved the majority of cases in the system. Neutral arbitrators decided the remaining cases, almost always with a single neutral arbitrator.

- **4. Three-Quarters of Cases Closed by the Parties' Action.** During 2012, the parties settled 44% of the closed cases. Claimants withdrew 26% and abandoned another 3% by failing to pay the filing fee or get the fee waived. See pages 26 27.
- 5. One-Quarter Closed by Decision of Neutral Arbitrator. Thirteen percent of cases closed after an arbitration hearing, 11% were closed through summary judgment, and 3% were dismissed by neutral arbitrators. In the cases that went to an arbitration hearing, claimants prevailed in 33%. See page 28.
- 6. Almost Half of Claimants Received Some Compensation. Claimants receive compensation either when their cases settle or when they are successful after a hearing. The most common way cases closed (44%) was by the parties settling the dispute. An additional 5% of all claimants won after a hearing. The average

award was \$362,161, the median was \$258,913, and the range was from \$8,550 to \$2,528,570. See page 28 and Exhibit G.

7. Nearly All Cases Heard by a Single Neutral Arbitrator Instead of a Panel. Most hearings involved a single neutral arbitrator rather than a panel composed of one neutral and two party arbitrators. A panel of three arbitrators signed only two awards made after a hearing in 2012. A single neutral decided the other 84. See pages 20 - 21.

Meeting Deadlines

The timely selection of the neutral arbitrator is crucial to the timely resolution of the case. Nevertheless, the desire for efficiency must be balanced by the needs of the parties in particular cases. The OIA *Rules* allow the parties to delay the selection process and extend the completion date. Even with such delays, the process was expeditious.

- 8. Half of Neutral Arbitrator Selections Proceeded Without any Delay; the Other Neutral Selections Had Delays Requested by Claimants. Half (52%) of the neutral arbitrators were selected without the parties exercising options that delay the process. In the other cases, the selection deadline was postponed (42%), a neutral arbitrator was disqualified (2%), or both (4%). Claimants requested all but one of the postponements. They also made 79% of the disqualifications. See pages 18 19.
- 9. Average Length of Time to Select Neutral Arbitrator Stayed the Same for Most Parties. The time to select a neutral in cases with no delay stayed the same as in 2011. It declined by three days in cases with postponements and by nine days in cases with disqualifications. The time increased by 16 days in the 21 cases with both postponements and disqualifications. In comparison with the time described in the *Engalla* case, the 66 days to select a neutral arbitrator in 2012 is ten times faster. See pages 19 20.
- 10. Cases Closed, on Average, in Less than Twelve Months. In 2012, cases closed, on average, in 340 days, or 11 months, almost the same as 2011's 339 days. One case closed late. Nearly 90% of the cases closed within 18 months (the deadline for most cases) and 60% closed in a year or less. Fifteen percent of the cases that closed in 2012 were designated complex or extraordinary or had their 18 month deadline extended by the neutral arbitrator. See pages 24 26 and 49.
- 11. Hearings Completed, on Average, Within Nineteen Months. Cases that were decided by a neutral arbitrator making an award after a hearing closed on average in 558 days (less than 19 months). This average includes cases that were designated complex or extraordinary or that received a Rule 28 extension because

they needed extra time. "Regular cases" closed in 433 days (less than 15 months). See pages 28, 29, and 30.

OIA's Pool of Neutral Arbitrators

A large and balanced pool of neutral arbitrators, among whom work is distributed, is a crucial ingredient to a fair system. It minimizes the likelihood of a captive pool of neutral arbitrators, beholden to Kaiser for their livelihood. The two methods of selecting a neutral arbitrator – strike and rank or joint selection – allow parties the choice to select anyone they collectively want. The majority of neutral arbitrators the parties jointly selected were from the OIA pool.

- **12. Size of the Neutral Arbitrator Pool.** The OIA has 272 neutral arbitrators in its pool. Forty percent of them, or 110, are retired judges. See pages 4 5.
- 13. Neutral Arbitrator Backgrounds. The applications filled out by the members of the OIA pool show that 140 arbitrators, or 51%, spend all of their time acting as a neutral arbitrator. The remaining members divide their time by representing plaintiffs and defendants, though not necessarily in medical malpractice litigation. More than 90% of the neutral arbitrators report having medical malpractice experience. See pages 5 6.
- **14. Almost Sixty Percent of Arbitrators Served on a Case.** Almost 60% (57%) of the neutral arbitrators in the OIA pool served on a case in 2012. Arbitrators averaged two assignments each in 2012. Fifty-nine different neutrals, including arbitrators not in the OIA pool, decided the 88 awards (including lien awards) made in 2012. See pages 6 7.
- 15. Seventy Percent of Neutral Arbitrators Selected by Strike and Rank. The parties chose 70% of neutral arbitrators through the strike and rank process, and jointly selected the remaining 30%. One neutral arbitrator was appointed by the court. Sixty-five percent of the arbitrators jointly selected were members of the OIA pool. In the other cases, the parties chose a neutral arbitrator who was not a member of the OIA pool. See pages 13 14.

Neutral Arbitrator Fees

While the OIA arbitration fee is less than the comparable court filing fee, claimants in arbitration can be faced with neutral arbitrator fees, which do not exist in court. These fees, however, can be shifted to Kaiser.

16. Kaiser Paid the Neutral Arbitrators' Fees in 90% of Cases Closed in 2012. Claimants can choose to have Kaiser pay the entire cost of the neutral arbitrator.

- For the cases that closed in 2012, Kaiser paid the entire fee for the neutral arbitrators in 90% of those cases that had fees. See pages 32 33.
- 17. Cost of Arbitrators. Hourly rates charged by neutral arbitrators range from \$150/hour to \$900/hour, with an average of \$426. For the 546 cases that closed in 2012 and for which the OIA has information, the average fee charged by neutral arbitrators was \$6,403.67. In some cases, neutral arbitrators reported that they charged no fees. Excluding cases where no fees were charged, the average was \$6,869.16. The average fee in cases decided after a hearing was \$24,353.98. See page 33.

Evaluations

When a case is concluded, the OIA sends the parties questionnaires asking them to evaluate their neutral arbitrator. Beginning in 2009, the parties are also asked to evaluate the OIA system. Of those responding, the parties gave their neutral arbitrators positive evaluations. The neutral arbitrators reported that the OIA system works well. Parties also gave the OIA system positive evaluations. Slightly less than half of the parties returned their evaluations, while almost all of the neutral arbitrators returned theirs.

- **18. Positive Evaluations of Neutral Arbitrators by Parties.** In 2012, the great majority of counsel for both sides reported that they would recommend their neutral arbitrator to another individual with a similar case. See pages 38 40.
- 19. Positive Evaluations of the OIA by Neutral Arbitrators. Neutral arbitrators continued to give OIA procedures positive evaluations. Fifty-nine percent said that the OIA experience was better than a court system, and 38% said it was about the same. See pages 40 42.
- **20. Positive Evaluations of the OIA by Parties.** Fifty-three percent of attorneys and unrepresented claimants said that the OIA system was better than the court system, and 38% said they were the same. See pages 42 44.

Developments in 2012

While the system has been relatively stable, the OIA and the Arbitration Oversight Board (AOB) continuously strive to improve it and to provide more information about it to the public.

- 21. Analysis of Neutral Arbitrators who had not Served in Three Years. At the request of the AOB, the OIA analyzed those members of the pool who had not served in three years. See Section II. B.
- **22. New Member of the Arbitration Oversight Board (AOB).** Steven Zatkin joined the AOB. See Section II. A and Exhibit C.

- **23. Amended Rules.** The AOB amended Rules 21.d and 39.d to correct references to the Kaiser member in lien cases. See Section II. C and Exhibit B.
- **24. Neutral Arbitrator's Attestation and Agreement**. The OIA revised this document, which neutral arbitrators sign when they join the pool, to make it clearer. See Section II. D and Exhibit D.
- **Website Disclosures**. The OIA and AOB discussed modifying the OIA's website to make it "sortable" or "filterable," as well as "searchable." See Section XII. B.

Table of Contents

	Repo	Pages rt Summary
	Table	e of Contents vi
		oits xii
	Chart	s and Tables
	A No	te About Numbers
I.	INTR	ODUCTION & OVERVIEW
	A.	Goals of the Arbitration System Between Members and Kaiser
	B.	Format of This Report
II.	DEV	ELOPMENT AND CHANGES IN THE SYSTEM IN 2012
	A.	Change in Membership of AOB
	B.	Independent Administrator Analyzed Neutral Arbitrators Who had Not Served in Three Years
	C.	AOB Amends Arbitration Rules
	D.	The OIA Modified the Neutral Arbitrator Attestation and Agreement
	E.	The AOB and OIA Explored Changing the OIA's Website
III.	POOl	L OF NEUTRAL ARBITRATORS
	A.	Turnover in 2012 and the Size of the Pool at Year-End
	B.	Practice Background of Neutral Arbitrators
	C.	How Many in the Pool of Arbitrators Have Served?
		1. The Number of Neutral Arbitrators Named on a List of Possible Arbitrators in 2012
		2. The Number Who Served in 2012.

		3. The Number Who Wrote Awards in 2012
		4. The Number Who Have Served After Making a Large Award 8
		5. Comparison of Cases Closed by Neutral Arbitrators Selected Ten or More Times in 2012 with Cases Closed by Other Neutral Arbitrators
IV.	DEM	ANDS FOR ARBITRATION SUBMITTED BY KAISER TO THE OIA9
	A.	Types of Claims
	B.	Length of Time Kaiser Takes to Submit Demands to the OIA
	C.	Claimants With and Without Attorneys
V.	SELE	ECTION OF THE NEUTRAL ARBITRATORS
	A.	How Neutral Arbitrators are Selected
	B.	Joint Selections vs. Strike and Rank Selections
	C.	Cases with Postponements of Time to Select Neutral Arbitrators
	D.	Cases with Disqualifications
	E.	Length of Time to Select a Neutral Arbitrator
		1. Cases with No Delays
		2. Cases with Postponements
		3. Cases with Disqualifications
		4. Cases with Postponements and Disqualifications
		5. Average Time for All Cases
	F.	Cases With Party Arbitrators
VI.	MAII	NTAINING THE CASE TIMETABLE
	A.	Neutral Arbitrator's Disclosure Statement
	В	Arbitration Management Conference

	C.	Mand	latory Settlement Meeting	22
	D.	Heari	ng, Award, and the Aftermath	23
	E.	Status	s of Open Cases Administered by the OIA on December 31, 2012	23
VII.	THE	CASES	THAT CLOSED	24
	A.	How	Cases Closed	26
		1.	Settlements – 44% of Closures	26
		2.	Withdrawn Cases – 26% of Closures	26
		3.	Abandoned Cases – 3% of Closures	27
		4.	Dismissed Cases – 3% of Closures	27
		5.	Summary Judgment – 11% of Closures	27
		6.	Cases Decided After Hearing – 13% of Closures	28
			a. Who Won	28
			b. How Much Claimants Won	28
			c. How Long It Took	28
	B.	Cases	Using Special Procedures	28
		1.	Expedited Procedures	28
		2.	Complex Procedures	29
		3.	Extraordinary Procedures	29
		4.	Rule 28 Extensions of Time to Close Cases	30
VIII.	THE	COST (OF ARBITRATIONS IN THE OIA SYSTEM	30
	A.	What	Fees Exist in OIA Arbitrations	30
	B.	Mech	anisms Claimants Have to Avoid These Fees	31
		1.	How to Waive Only the \$150 Arbitration Filing Fee	31

		2.	The \$150 Arbitration Filing Fee
		3.	How to Waive Only the Neutral Arbitrators' Fees and Expenses 32
	C.	Num	ber of Cases in Which Claimants Have Shifted Their Fees
		1.	The \$150 Arbitration Filing Fee
		2.	The \$150 Arbitration Filing Fee and the Neutral Arbitrators' Fees and Expenses
		3.	The Neutral Arbitrators' Fees and Expenses
	D.	The l	Fees Charged by Neutral Arbitrators
X.	ANA	LYSIS	OF STATISTICS FOR LIEN CASES
	A.	Dem	ands for Arbitration Submitted by Kaiser to the OIA
		1.	Length of Time Kaiser Takes to Submit Demands to the OIA34
		2.	Members With and Without Attorneys
	B.	Selec	etion of the Neutral Arbitrators
		1.	Joint Selections vs. Strike and Rank Selections
		2.	Cases with Postponements of Time to Select Neutral Arbitrators 34
		3.	Cases with Disqualifications
		4.	Length of Time to Select a Neutral Arbitrator
			a. Cases with No Delays
			b. Cases with Postponements
			c. Average Time for All Cases
		5.	Cases With Party Arbitrators
	C.	Main	ntaining the Case Timetable

		1.	Suspensions		J
		2.	Mandatory Settlement Meeting	30	6
		3.	Status of Open Lien Cases Administered by the OIA on D 2012		6
	D.	The C	ases That Closed	30	6
		1.	How Cases Closed	30	6
			a. Settlements – 43% of Closures	30	6
			b. Withdrawn Cases – 29% of Closures	30	6
			c. Cases Decided After Hearing – 29% of Closures .	3	7
			i. Who Won	3	7
			ii. How Much Kaiser Won	3	7
			iii. How Long It Took	3	7
		2.	Cases Using Special Procedures	3	7
	E.	The C	ost of Arbitrations in the OIA System	38	8
		1.	Number of Lien Cases in Which Members Have Shifted Their Neutral Fees	38	8
		2.	The Fees Charged by Neutral Arbitrators	38	8
X.	EVAL	UATIC	ONS OF NEUTRAL ARBITRATORS AND THE OIA SYS	STEM 38	8
	A.	The Pa	arties Evaluate the Neutral Arbitrators	38	8
	B.	The N	eutral Arbitrators Evaluate the OIA System	40)
	C.	The Pa	arties Evaluate the OIA System and Ease of Obtaining Med	ical Records . 42	2
XI.	TREN	DS AN	D DATA OVER THE YEARS OF OPERATION OF THE	OIA 4	4
	A.	The N	umber of Demands for Arbitrations Continues to Decline .	44	4

	B.	The Number of Neutral Arbitrators Has Stayed Relatively Stable 4	5
	C.	Claims Primarily Allege Medical Malpractice	6
	D.	Twenty-Five Percent of Claimants Do Not Have an Attorney	6
	E.	The Parties Select the Neutral Arbitrators by Strike and Rank in Approximately Two Thirds of the Cases	
	F.	Half of the Claimants Use Procedures Contained in OIA Rules and State Law to Delay Selecting the Neutral Arbitrator, While Time to Select Remains Timely	16
	G.	The Parties Consistently Close Most Cases Themselves	8
	H.	The Results After a Hearing	19
	I.	Cases Close in Less Than a Year	19
	J.	Claimants Shift Cost of Arbitration to Kaiser in Vast Majority of Cases 5	i(
	K.	Neutral Arbitrators and the OIA System Consistently Receive Positive Evaluations	5(
XII.	THE I	ROLE OF THE ARBITRATION OVERSIGHT BOARD	;1
	A.	Membership	;]
	B.	Activities	52
XIII	CONG	TLUSION 5	ic

Exhibits

	Exhibit A:	Description of OIA Staff55
	Exhibit B:	Rules for Kaiser Permanente Member Arbitrations Administered by the Office of the Independent Administrator, Amended as of January 1, 2013, redlined
	Exhibit C:	Steven R. Zatkin's Biography
	Exhibit D:	Attestation and Agreement
	Exhibit E:	Lists of Neutral Arbitrators on the OIA Panel as of December 31, 2012
	Exhibit F:	Qualifications for Neutral Arbitrators
	Exhibit G:	List of 2012 Awards to Claimants and to Kaiser
	Exhibit H	<i>Pro Per</i> and Attorney Evaluations of Neutral Arbitrators
	Exhibit I:	Neutral Arbitrator Evaluations of OIA Procedures and Rules 101
	Exhibit J:	<i>Pro Per</i> and Attorney Evaluations of OIA Procedures and Rules 107
	Exhibit K:	Kaiser Arbitration Oversight Board Comments on the Annual Report for 2012
		Charts And Tables
1.	Timeline for A	Arbitrations Using Regular Procedures
2.	Number of Ne	outral Arbitrators by Region
3.	Percent of Pra	ctice Spent As a Neutral Arbitrator
4.	Percent of Pra	ctice Spent As an Advocate
5.	Neutral Arbitr	ators Who Have Made Large Awards
6.		f Cases Closed with Neutral Arbitrators Selected 10 s in 2012 vs. Cases Closed with Other Neutral Arbitrators
7.	Types of Clair	ms

8.	Claimants With and Without Attorneys	. 11
9.	How Neutral Arbitrators Were Chosen	. 14
10.	Postponements of Selection of Neutral Arbitrators	. 15
11.	Disqualifications of Neutral Arbitrators	. 17
12.	Time to Select a Neutral Arbitrator	. 18
13.	Average Days to Select a Neutral Arbitrator – OIA and Old Kaiser Systems Compared	20
14.	Status of Open Cases on December 31, 2012	. 23
15.	How Cases Closed	24
16.	Average Days for Cases to Close, by Manner of Disposition	. 25
17.	Length of Time to Close Cases by Type of Procedure	. 26
18.	Who Paid Neutral Arbitrators' Fees	33
19.	How Lien Cases Closed	37
20.	Parties Would Recommend Their Arbitrator to Another Person	. 40
21.	Neutral Arbitrators' Opinions Regarding OIA System	. 41
22.	Neutrals Compare Cases at OIA & in Superior Court	. 42
23.	Parties Compare Cases at OIA & in Superior Court	. 43
24.	Year to Year Comparison of Number of Demands Received by the OIA	. 45
25.	Year to Year Comparison of Percentage of Neutral Arbitrators Selected Without Delay vs. Neutral Arbitrators Selected With Only A Postponement	47
26.	Year to Year Comparison of No Delay vs. Delays: Percentage and Average Number of Days to Select Neutral Arbitrators	. 48
27.	Year to Year Comparison of How Cases Closed	. 48
28.	Year to Year Comparison of Average Number of Days to Close, by Disposition	49

A Note About Numbers

There are a lot of numbers in this report. To make it somewhat easier to read, we offer the following information.

We often give average, median, mode, and range. Here are definitions of those terms:

Average: The mean. The sum of the score of all items

being totaled divided by the number of items

included.

Median: The midpoint. The middle value among

items listed in ascending order.

Mode: The single most commonly occurring

number in a given group.

Range: The smallest and largest number in a given

group.

We have rounded percentages. Therefore, the total is not always exactly 100%.

If there are items which you do not understand and would like to, call us at 213-637-9847, and we will try to give you answers.

I. INTRODUCTION & OVERVIEW

The Office of the Independent Administrator (OIA) issues this report for 2012. ¹ It describes an arbitration system that handles claims brought by Kaiser members against Kaiser Foundation Health Plan, Inc. (Kaiser) or its affiliates. ² Sharon Oxborough, an attorney, is the Independent Administrator. Under her contract with the Arbitration Oversight Board, the OIA maintains a pool of neutral arbitrators to hear Kaiser cases and independently administers arbitration cases between Kaiser members and Kaiser. The contract requires that Ms. Oxborough write an annual report describing the arbitration system. The report describes the goals of the system, the actions being taken to achieve them, and the degree to which they are being met. While this report mainly focuses on what happened in the arbitration system during 2012, one section compares 2012 with earlier years. The final section concludes that the system is continuing to achieve its goals.

The Arbitration Oversight Board (AOB), an unincorporated association registered with the California Secretary of State, provides ongoing oversight of the OIA and the independently administered system. Its activities are discussed in Section XII.

The arbitrations are controlled by the *Rules for Kaiser Permanente Member Arbitrations Administered by the Office of the Independent Administrator Amended as of January 1, 2013* (*Rules*). The *Rules* consist of 54 rules in a 21 page booklet and are available in English, Spanish, and Chinese.³ Some important features they contain include:

Procedures for selecting a neutral arbitrator expediously;⁴

Deadlines requiring that the majority of cases be resolved within 18 months;⁵

¹The OIA has a website, <u>www.oia-kaiserarb.com</u>, where this report can be downloaded, along with the prior annual reports, the *Rules*, various forms, and much other information, including organizational disclosures. A description of the OIA's staff is attached as Exhibit A. The OIA can be reached by calling 213-637-9847, faxing 213-637-8658, or e-mailing oia@oia-kaiserarb.com.

²Kaiser is a California nonprofit health benefit corporation and a federally qualified HMO. Since 1971, it has required that its members use binding arbitration. Kaiser arranges for medical benefits by contracting with the The Permanente Medical Group, Inc. (Northern California) and the Southern California Permanente Medical Group. Hospital services are provided by contract with Kaiser Foundation Hospitals, a California nonprofit public benefit corporation. Almost all of the demands are based on allegations against these affiliates.

³The *Rules* are attached as Exhibit B. They are redlined so the reader can view the changes in Rules 21.d and 39.d.

⁴Exhibit B, Rules 16 and 18.

⁵Exhibit B. Rule 24.

Procedures to adjust these deadlines when required;⁶ and

Procedures under which claimants may choose to have Kaiser pay all the fees and expenses of the neutral arbitrator.⁷

The 18 month timeline that the *Rules* establish for most cases is displayed on the next page. Details about each step in the process are discussed in the body of this report.

A. Goals of the Arbitration System Between Members and Kaiser

The system administered by the OIA is expected to provide a fair, timely, and low cost arbitration process that respects the privacy of all who participate in it. These goals are set out in Rules 1 and 3. The data in this report are collected and published to allow the AOB and the public to determine how well the arbitration system meets these goals.

B. Format of This Report⁸

Section II discusses developments in 2012. Sections III and IV look at the OIA's pool of neutral arbitrators and the number and types of cases the OIA received. The parties' selection of neutral arbitrators is discussed in Section V. That is followed by Section VI on the monitoring of open cases and a longer analysis of how cases are closed and the length of time to closure in Section VII. Section VIII discusses the cost of arbitration in the system. These four sections exclude lien cases. Section IX presents all the analyses for lien cases. The parties' evaluations of their neutral arbitrators and the parties and neutral arbitrators' evaluations of the OIA system are summarized in the Section X. Section XI then compares the operation of the system over time. Finally, Section XII describes the AOB's membership and activities during 2012.

⁶Exhibit B. Rules 24, 28 and 33.

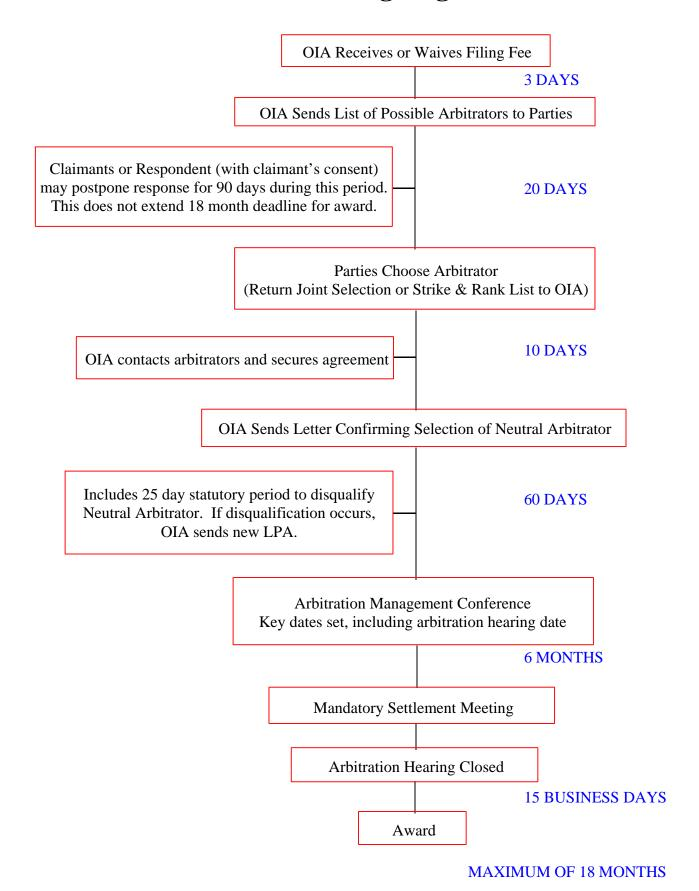
⁷Exhibit B, Rules 14 and 15; see also Section VIII.

⁸For a discussion of the history and development of the OIA and its arbitration system, please see prior reports. The OIA was created in response to the recommendation of a Blue Ribbon Panel (BRP) and began operating March 28, 1999. Sharon Oxborough has served as the Independent Administrator since March 28, 2003. The OIA met all of the recommendations that pertain to it since its first operating year. A full copy of the BRP report is available from the OIA website. In addition, a separate document that sets out the status of each recommendation is available from the website.

⁹Lien cases are brought by Kaiser against its members. The vast bulk of the system's cases are brought by members against Kaiser and allege medical malpractice.

¹⁰Because these are anonymous, all of the evaluations are considered together, regardless of the type of cases.

Timeline for Arbitrations Using Regular Procedures



II. DEVELOPMENT AND CHANGES IN THE SYSTEM IN 2012

A. Change in Membership of AOB

Steven Zatkin, retired Senior Vice President and General Counsel for Kaiser and Kaiser Foundation Hospitals, became a member of the AOB. He replaced Terry Bream, who resigned in 2012.¹¹ Ms. Bream had been a member of the original Arbitration Advisory Committee, assisting in the creation and development of the OIA since 1998. See Section XII.

B. Independent Administrator Analyzed Neutral Arbitrators Who Had Not Served in Three Years

At the AOB's request, the Independent Administrator analyzed the 30 neutral arbitrators who had not served on a case in the past 3 years. Only four of them had never served on a case. The rest had served on at least one case, and many had served several times.

C. AOB Amends Arbitration Rules

The AOB amended Rules 21.d and 39.d to correctly state that in lien cases, the Kaiser member has the unilateral right to a 90 day postponement of the time to select a neutral arbitrator and that Kaiser is responsible for sending a redacted award to the OIA. See Exhibit B, Rules 21.d and 39.d.

D. The OIA Modified the Neutral Arbitrator Attestation and Agreement

The OIA revised the Attestation and Agreement that neutral arbitrators sign before they join the pool to simplify its language. All neutral arbitrators have signed the revised form. A copy is attached as Exhibit D.

E. The AOB and OIA Explored Changing the OIA's Website

Pursuant to State law, the OIA posts on its website several tables of disclosures regarding cases in its system. The AOB and OIA discussed modifying the website to make those tables "sortable" or "filterable," as well as "searchable." See Section XII.

III. POOL OF NEUTRAL ARBITRATORS

A. Turnover in 2012 and the Size of the Pool at Year-End

On December 31, 2012, there were 272 people in the OIA's pool of possible neutral arbitrators. Of those, 110 were former judges, or 40%.

¹¹A copy of Mr. Zatkin's biography is attached as Exhibit C.

Members of the OIA pool are distributed into three geographic panels: Northern California, Southern California, and San Diego. Members who agree to travel without charge may be listed on more than one panel. Exhibit E contains the names of the members of each panel.

Number of Neutral Arbitrators by Region

Total Number of Arbitrators in the OIA Pool:	272	
Southern California Total:	131	
Northern California Total:	129	
San Diego Total:	62	

The three regions total 322 because 41 arbitrators are in more than one panel; 29 in So. Cal & San Diego, 3 in No. Cal & So. Cal, and 9 in all three panels.

On January 1, 2012, the OIA pool of possible arbitrators contained 251 names. During the year, 14 people left the pool and 3 were removed for failing to return the new attestation. See Section II.D and Exhibit D. Thirty-eight arbitrators joined the pool in 2012. The OIA rejected two applicants because they failed to meet the qualifications.

B. Practice Background of Neutral Arbitrators

OIA applicants allocate on their applications the amount of their practice spent in various professional endeavors. On average, neutral arbitrators in the OIA pool spend their time as follows: 66% of his or her time acting as a neutral arbitrator, 11% as a respondent (or defense) attorney, 11% in other forms of employment, including non-litigation legal work, teaching, mediating, etc., 8% as a claimant (or plaintiff) attorney, and less than 1% acting as a respondent's party arbitrator, a claimant's party arbitrator, or an expert.

There are, of course, no such "average" neutral arbitrators, in part because a very substantial percentage of the pool spends 100% of their practice acting as neutral arbitrators.

¹²The application can be obtained by calling the OIA or by downloading it from our website.

¹³The qualifications for neutral arbitrators are attached as Exhibit F. If the OIA rejects an application, we inform the applicant of the qualification(s) which he or she failed to meet.

More than half of the pool, 140 members, report that they spend all of their time that way. ¹⁴ The full distribution is shown below.

Percent of Practice Spent As a Neutral Arbitrator

Percent of Time	0%	1 – 25%	26 – 50%	51 – 75%	76 – 99%	100%
Number of NAs	9	78	16	6	23	140

The members of the OIA pool who are not full time arbitrators primarily work as litigators.

Percent of Practice Spent As an Advocate

Percent of Practice	Number of NAs Reporting Plaintiff Counsel Practice	Number of NAs Reporting Defendant Counsel Practice	
0%	212	213	
1 – 25%	24	16	
26 – 50%	23	23	
51 – 75%	7	4	
76 – 100%	6	16	

Finally, while the qualifications do not require that members of the OIA pool have medical malpractice experience, 94% of them do. At the time they filled out or updated their applications, 255 reported that they had such experience, while 17 did not. Members of the pool who have served on a Kaiser case since they joined the pool may have acquired medical malpractice experience since their initial report to us.¹⁵

C. How Many in the Pool of Arbitrators Have Served?¹⁶

One of the recurring concerns expressed about mandatory consumer arbitration is the possibility of a "captive," defense-oriented, pool of arbitrators. The theory is that Kaiser is a "repeat player" but claimants are not; Kaiser therefore has the capacity to bring more work to

¹⁴One-hundred-ten members of the OIA pool are retired judges.

¹⁵Of the 17 who reported no medical malpractice experience in their applications, 9 of them have served as a neutral arbitrator in an OIA case.

¹⁶The procedure for selecting neutral arbitrators for individual cases is described below in Section V.A.

arbitrators than claimants. Moreover, if the pool from which neutral arbitrators are drawn is small, some arbitrators could become dependent on Kaiser for their livelihood. A large pool of people available to serve as neutral arbitrators, and actively serving as such, is therefore an important tool to avoid this problem. If the cases are spread out among many neutrals, no one depends on Kaiser for his or her income and impartiality is better served. Thus, three factors that minimize possible biases are: 1) the large size of the OIA pool from which the OIA randomly compiles a List of Possible Arbitrators (LPA), 2) the ability of parties to jointly select arbitrators from both within and outside the pool, and 3) the ability of a party to disqualify any neutral arbitrator after selection.

1. The Number of Neutral Arbitrators Named on a List of Possible Arbitrators in 2012

All of the neutral arbitrators in the OIA pool were named on at least one List of Possible Arbitrators (LPA) sent to the parties by the OIA in 2012. The average number of Northern California arbitrators appearing on an LPA is 29, the median number is 30 and the mode is 34. The range of appearances is from 1 to 47 times.¹⁷ In Southern California, the average number of appearances is 26, the median is 27, and the mode is 26. The range is from 2 to 40. In San Diego, the average is 7, the median is 8, and the mode is 9. The range of appearances on the LPA is from 0 to 15. A neutral arbitrator who joined in December 2012 became a member of both the Southern California and San Diego pools. He was included on an LPA for Southern California, but not for San Diego.

2. The Number Who Served in 2012

In 2012, 170 different neutral arbitrators were selected to serve in 586 OIA cases. The great majority (155) were members of the OIA pool. Thus, in 2012, 57% of the OIA pool were selected to serve in a case. The number of times a neutral in the OIA pool was selected ranged from 0 to 20. The neutral arbitrator at the highest end was jointly selected 13 times. The average number of appointments for members of the pool in 2012 is 2, the median is 1, and the mode is 0.

3. The Number Who Wrote Awards in 2012

The group of neutral arbitrators deciding awards after hearing is similarly large. Fifty-nine different neutral arbitrators wrote 88 awards. Forty-two of the arbitrators made a single award, while 11 decided 2. Three other neutral arbitrators decided three cases each. The last

¹⁷In addition to chance, the range is affected by how long a given arbitrator has been in the pool, the number of members in each panel, and the number of demands for arbitration submitted in the geographical area for that panel. Some have been in the OIA pool since it started; one joined in December 2012. The number of times an arbitrator is selected also depends on whether the individual will hear cases where the claimant has no attorney (*pro per* cases). Twenty-four percent of the pool will not hear *pro per* cases.

¹⁸One neutral arbitrator, who is not a member of the OIA pool, was jointly selected by the parties 22 times.

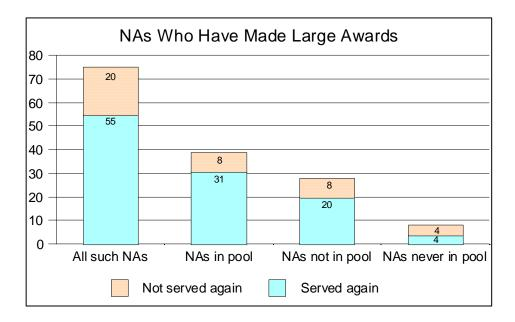
three neutral arbitrators decided four, five, or six cases, respectively, writing awards in favor of both sides.

4. The Number Who Have Served After Making a Large Award

Concerns have been raised whether Kaiser will allow neutral arbitrators who have made large awards to serve in subsequent arbitrations, since its attorneys could strike them from LPAs or disqualify them if selected. Since 2004, annual reports have looked at what has happened to neutral arbitrators after making an award of \$500,000 or more.

Since 1999, 75 different neutral arbitrators have made 97 awards of \$500,000 or more in favor of claimants. The awards have ranged from \$500,000 to \$8,973,836. Neutral arbitrators made five awards for more than \$500,000 in 2012.

Most neutral arbitrators who have made awards of more than \$500,000 were selected again. Specifically, 55 were selected 1,149 times. In almost half of these cases (553), the parties jointly selected the neutral arbitrator. ¹⁹ Eight of the neutral arbitrators who made such awards and were still in the pool in 2012 have not served again. One of these neutral arbitrators made his first award in 2012.



 $^{^{19}}$ In 2012, 28 neutral arbitrators who made such awards were selected in 127 cases. In 53 of the cases, they were jointly selected.

5. Comparison of Cases Closed by Neutral Arbitrators Selected Ten or More Times in 2012 with Cases Closed by Other Neutral Arbitrators

The AOB has been interested in whether there are differences between neutral arbitrators who serve the most often and other neutral arbitrators. Since 2007, the OIA has compared how the two groups close cases. There were 13 neutral arbitrators who were selected 10 or more times in 2012. The OIA compared the cases these arbitrators closed in 2011 and 2012 with the other cases that closed in those years with neutral arbitrators in place. The following table shows the results.

Comparison of Cases Closed with Neutral Arbitrators Selected 10 or More Times in 2012 vs. Cases Closed with Other Neutral Arbitrators

Cases Closed 2011 – 2012		eutral Arbitrators More Times in 2012	Cases with Other Neutral Arbitrators		
Settled	142	52.6%	388	43.3%	
Withdrawn	67	24.8%	209	23.3%	
Summary Judgment	18	6.7%	126	14.1%	
Awarded to Respondent	23	8.5%	90	10.0%	
Awarded to Claimant	12	4.4%	39	4.4%	
Dismissed	8	3.0%	35	3.9%	
Other	0	0%	10	1.1%	
Total	270		897		

IV. DEMANDS FOR ARBITRATION SUBMITTED BY KAISER TO THE OIA

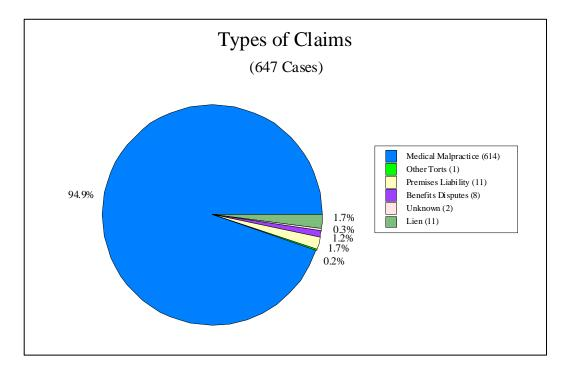
Kaiser submitted 649 demands for arbitration in 2012. Geographically, 321 demands for arbitration came from Northern California, 289 came from Southern California, and 39 came from San Diego.²⁰

²⁰The allocation between Northern and Southern California is based upon Kaiser's corporate division. Roughly, demands based upon care given in Fresno or north are in Northern California, while demands based upon care given in Bakersfield or south are in Southern California or San Diego. Rule 8 specifies different places of service of demands for Northern and Southern California, including San Diego.

A. Types of Claims

In 2012, the OIA administered 647 cases.²¹ The OIA categorizes cases by the subject of their claim: medical malpractice, premises liability, other tort, lien, or benefits and coverage. Medical malpractice cases make up 95% (614 cases) in the OIA system. Benefits and coverage cases represent one percent of the system (eight cases).

The following chart shows the types of claims the OIA administered during 2012.



As discussed in Section I.B., the rest of this report, with the exception of Sections IX and X, excludes lien cases from its analysis and concentrates on the 636 mainly malpractice demands the OIA administered in 2012. Lien cases are discussed in Section IX.

²¹A few of these demands do not proceed further in the system because they are "opt in" – based on a contract that required arbitration but not the use of the OIA. There were 8 "opt ins" in 2012. Six of the claimants chose to have the OIA administer their claims. None affirmatively opted out of the OIA. One claimant never responded, and the case was returned to Kaiser for administration. In the other case, the deadline to respond had not passed by the end of 2012. These 2 explain the difference between the 649 claims submitted to the OIA and the 647 claims administered.

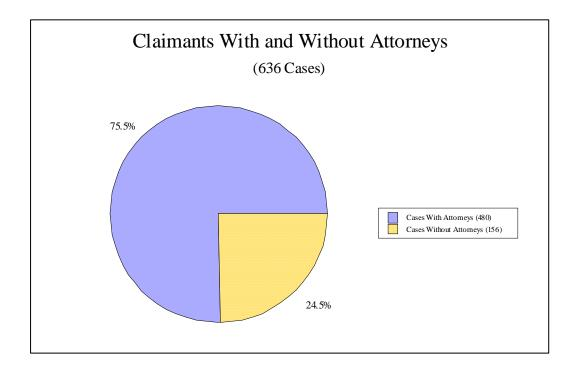
B. Length of Time Kaiser Takes to Submit Demands to the OIA

Under the *Rules*, Kaiser must submit a demand for arbitration to the OIA within ten days of receiving it. 22 In 2012, the average length of time that Kaiser took to submit demands to the OIA is three days. The mode is one. This means that usually Kaiser sent the OIA a demand on the day after Kaiser received it. The median is two days. The range is 0 - 107 days.

There were 17 cases in 2012 in which Kaiser took more than 10 days to submit the demand to the OIA.²³ If only these "late" cases are considered, the average is 23 days, the median is 13, and the mode is 11. The range is 11 to 107 days.

C. Claimants With and Without Attorneys

Claimants were represented by counsel in 75% of the cases the OIA administered in 2012 (480 of 636). In 25% of cases, the claimants represented themselves (or acted in *pro per*).



²²Exhibit B, Rule 11.

 $^{^{23}}$ Two late cases were from Northern California; two were from San Diego; the rest from Southern California.

V. SELECTION OF THE NEUTRAL ARBITRATORS

One of the most important steps of the arbitration process occurs at the beginning: the selection of the neutral arbitrator. This section of the report first describes the selection process in general. The next four sub-sections discuss different aspects of the selection process in detail:

1) the manner in which the parties selected the neutral arbitrator – jointly agreeing or based upon their separate responses to the List of Possible Arbitrators (LPA); 2) the cases in which the parties – almost always the claimant – decided to delay the selection of the neutral; 3) the cases in which the parties – again, usually the claimant – disqualified a neutral arbitrator; and 4) the amount of time it took the parties to select the neutral arbitrator. Finally, the report examines cases in which parties have selected party arbitrators.

A. How Neutral Arbitrators are Selected

The process for selecting the neutral arbitrator begins after a demand has entered the OIA system²⁴ and a claimant has either paid the \$150 arbitration fee or received a waiver of that fee. The OIA sends both parties in the case an LPA. This LPA contains the names of 12 members from the appropriate panel of the OIA pool of neutral arbitrators. The names are generated randomly by computer.

Along with the LPA, the OIA sends the parties information about the people named on the LPA. At a minimum, the parties receive:

- 1) a copy of each neutral arbitrator's application and fee schedule, and
- 2) subsequent updates.

If a neutral arbitrator has served in any earlier, closed OIA case, the parties may also receive:

- 1) copies of any evaluations previous parties have submitted about the neutral, and
- 2) redacted copies of any awards or decisions closing cases the neutral has prepared.

The parties have 20 days to respond to the LPA.²⁵ Parties can respond in one of two ways. First, both sides can jointly decide on the person they wish to be the neutral arbitrator. This person does not have to be one of the names included in the LPA, be in the OIA pool, or meet the

²⁴ Entered the OIA system" means that the case is mandatory or the claimant has opted-in. The OIA can take no action in a non-mandatory case before a claimant has opted in except to return it to Kaiser to administer.

²⁵A member of the OIA staff contacts the parties before their responses to the LPA are due to remind them of the deadline.

OIA qualifications.²⁶ Provided the person agrees to follow the OIA *Rules*, the parties can jointly select anyone they want to serve as neutral arbitrator.

On the other hand, if the parties do not jointly select a neutral arbitrator, each side submits a response to the LPA, striking up to four names and ranking the rest, with "1" as the top choice. When the OIA receives the LPAs, the OIA eliminates any names who have been stricken by either side and then totals the scores of the names that remain. The person with the best score²⁷ is asked to serve. This is called the "strike and rank" procedure.

A significant number of OIA administered cases close before a neutral arbitrator is selected, and even before that process begins. In 2012, 70 cases either settled (34) or were withdrawn (36) without a neutral arbitrator in place.²⁸ Before a neutral has been selected, the parties can request a postponement of the LPA deadline under Rule 21 of up to 90 days. In addition, after the neutral arbitrator is selected, but before he or she actually begins to serve, California law allows either party to disqualify the neutral arbitrator.

B. Joint Selections vs. Strike and Rank Selections

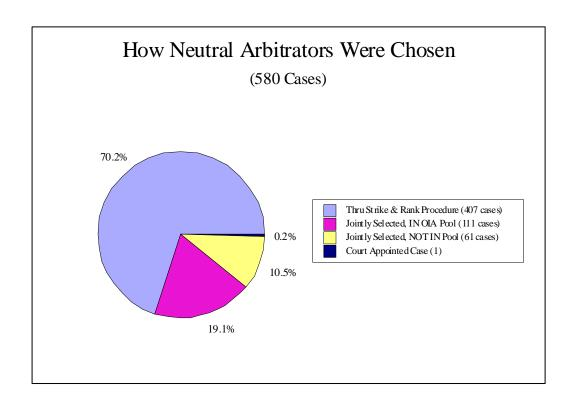
Of the 580 neutral arbitrators selected in 2012, 172 were jointly selected by the parties (30%) and 407 (70%) were selected by the strike and rank procedure. One neutral arbitrator was selected by court order. Of the neutral arbitrators jointly selected by the parties, 111 (65%), were members of the OIA pool, though not necessarily on the LPA sent to the parties. In 61 cases (35%), the parties selected a neutral arbitrator who was not a member of the pool. Four of these neutral arbitrators account for 49 of the joint selections.²⁹

²⁶Some neutral arbitrators who do not meet our qualifications – for example, they might have served as a party arbitrator in the past three years for either side in a Kaiser arbitration – do serve as jointly selected neutral arbitrators. There is, however, one exception: If pursuant to California's ethical standards for neutral arbitrators, a neutral arbitrator has promised not to take another case with the parties while the first remains open and we know the case is still open, the OIA would not allow the person to serve as a neutral arbitrator in a subsequent case.

²⁷For example, a person who was ranked "1" by both sides, for a combined score of "2," would have the best score.

²⁸These cases included both cases with attorneys and cases where the claimant was in *pro per*. The disposition varied however. In the 35 *pro per* cases that closed without a neutral arbitrator selected, 5 settled and 15 were withdrawn. In the 58 cases with an attorney, 29 settled and 21 were withdrawn. The other cases were abandoned, consolidated, or returned to Kaiser.

²⁹While they have been invited, they prefer not to be in the OIA pool.



C. Cases with Postponements of Time to Select Neutral Arbitrators

Under Rule 21, a claimant has a unilateral right to a 90 day postponement of the deadline to respond to the LPA. If a claimant has not requested one, the respondent may request such a postponement, but only if the claimant agrees in writing. The parties can request only one postponement in a case – they cannot, for example, get a 40 day postponement at one point and a 50 day postponement later. Many parties request a postponement of less than 90 days. In addition to Rule 21, Rule 28 allows the OIA, in cases where the neutral arbitrator has not been selected, to extend deadlines. The OIA has used this authority occasionally to extend the deadline to respond to the LPA. Generally, parties must use a 90 day postponement under Rule 21 before the OIA will extend the deadline under Rule 28. A Rule 28 extension is generally short – two weeks if the parties say the case is settled or withdrawn³⁰ – though it may be longer if, for example, it is based on the claimant's medical condition, or a party has gone to court for some reason.

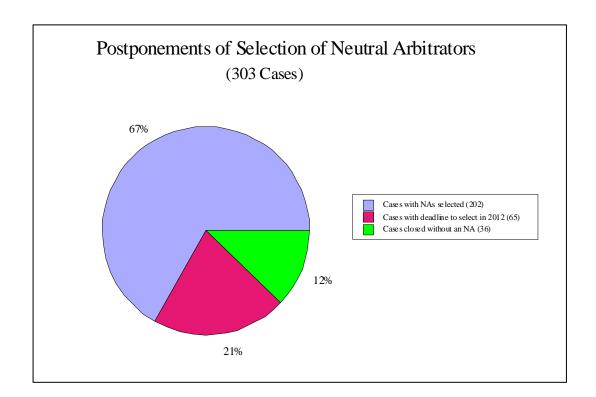
Under Rule 21, claimants do not have to give a reason to obtain a 90 day postponement. For a Rule 28 extension, however, they must provide a reason. The reasons for a Rule 28 extension are often the same as claimants identify as the reasons they used Rule 21. In some cases, the parties are seeking to settle the case or to jointly select a neutral arbitrator. Some claimants or attorneys want a little more time to evaluate the case before incurring the expense of a neutral arbitrator. As noted above, parties in 70 cases either settled or withdrew them before a

³⁰The extension allows the claimant to send in a written notice of settlement or withdrawal without a neutral arbitrator being selected and sending out disclosure forms, reducing expenses generally.

neutral arbitrator was put in place. Some claimants who do not have an attorney want time to find one. Occasionally the OIA has discovered at the deadline that an attorney no longer represents a claimant. There are also some unrepresented claimants who request more time for health reasons. One reason for Rule 21 postponements that does not justify a Rule 28 extension is that the claimants or their attorneys simply want more time to submit their LPA responses.

In 2012, there were 303 cases where the parties obtained either a Rule 21 postponement, a Rule 28 extension of the time to return their responses to the LPA, or both. The claimants made all but one of the requests for Rule 21 postponements. Requests for a Rule 28 extension were made in 24 cases. In some, the Rule 21 request was made in prior years. There were two cases where a Rule 28 extension was given without a prior Rule 21 postponement.³¹

The following chart shows what happened in those 303 cases. Two-thirds of them (202) now have a neutral arbitrator in place. Thirty-six of them closed before a neutral arbitrator was selected. For the remaining 65 cases, the deadline to select a neutral arbitrator is after December 31, 2012.



³¹One case did not have a 90 day postponement as the parties "stipulated" to continue the deadline so they could jointly select. In the other case, the claimant attorney initially disputed the applicability of the OIA *Rules* but wanted more time before selecting the neutral arbitrator. The parties were able to jointly select a neutral arbitrator.

D. Cases with Disqualifications

California law gives the parties in an arbitration the opportunity to disqualify neutral arbitrators at the start of a case. Neutral arbitrators are required to make various disclosures within ten days of the date they are selected. After they make these disclosures, the parties have 15 days to serve a disqualification of the neutral arbitrator. Additionally, if the neutral arbitrator fails to serve the disclosures, the parties have 15 days after the deadline to serve disclosures to disqualify the neutral arbitrator. Absent court action, there is no limit as to the number of times a party can disqualify neutral arbitrators in a given case. However, under Rule 18.f, after two neutral arbitrators have been disqualified, the OIA randomly selects subsequent neutral arbitrators, rather than continuing to send out new LPAs.

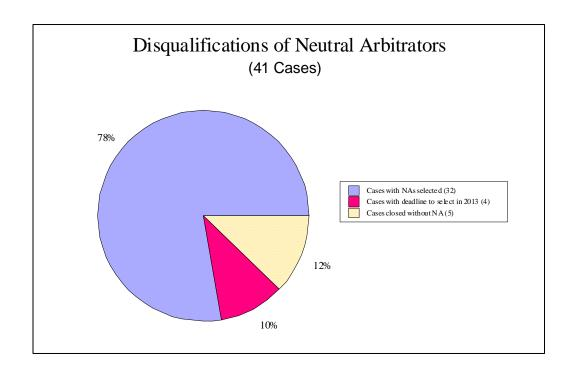
Multiple disqualifications occur infrequently. In 2012, neutral arbitrators were disqualified in 41 cases. Thirty-four cases had a single disqualification. One case had two disqualifications, two cases had three, two cases had four, one case had six, and one case had ten disqualifications.³⁴ In 32 cases with a disqualification, a neutral arbitrator had been selected at the end of 2012. In four cases with a disqualification, the time for the neutral arbitrator selection had not expired by the end of the year. Five cases closed after a neutral arbitrator was disqualified, but before another could be selected.

Because of multiple disqualifications in some cases, these 41 cases represent 66 neutral arbitrators who were disqualified in 2012. The neutrals were disqualified by the claimants' side 52 times, and by Kaiser 14 times.

³²California Code of Civil Procedure § 1281.91; see also Exhibit B, Rule 20.

³³California Code of Civil Procedure § 1281.9, especially California Code of Civil Procedure § 1281.9(b). In the OIA system, the ten days are counted from the date of the letter confirming service which we send to the neutral arbitrator, with copies to the parties, after the neutral arbitrator agrees to serve.

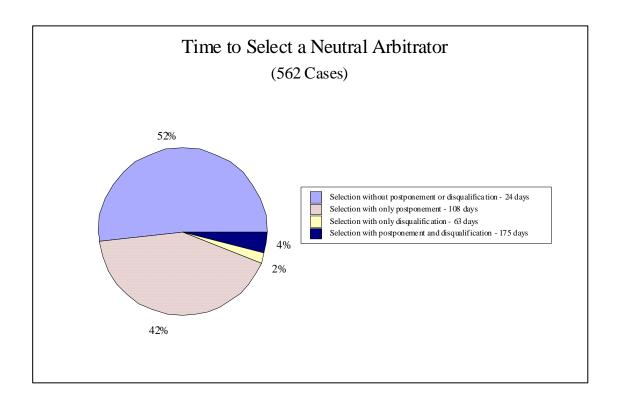
³⁴In cases with multiple disqualifications, one of the parties may petition the California Superior Court to select a neutral arbitrator. If the court grants the petition, a party is only permitted to disqualify one neutral arbitrator without cause; subsequent disqualifications must be based on cause. California Code of Civil Procedure §1281.91(2).



E. Length of Time to Select a Neutral Arbitrator

This section considers 562 cases in which a neutral arbitrator was selected in 2012.³⁵ Because parties can postpone the deadline and disqualify a neutral arbitrator, the report divides the selections into four categories when discussing the length of time to select a neutral arbitrator. The first is those cases in which there was no delay in selecting the neutral arbitrator. The second category is those cases in which the deadline for responding to the LPA was extended, generally because the claimant requested a 90 day postponement before selecting a neutral arbitrator. The third category is those cases in which a neutral arbitrator was disqualified by a party and another neutral arbitrator was selected. The fourth category is those cases in which there was both a postponement of the LPA deadline and a disqualification of a neutral arbitrator. Finally, we give the overall average for the 562 cases. The four categories are displayed in the following chart.

³⁵Eighteen cases in which a neutral arbitrator was selected in 2012 are not included in this section. In these cases, a neutral arbitrator had previously been appointed, had begun acting as the neutral arbitrator, but had subsequently been removed as the neutral arbitrator. These include cases where a neutral arbitrator died, became seriously ill, was made a judge, or made disclosures in the middle of a case – because of some event occurring after the initial disclosure – and was disqualified. Because we count time from the first day that the case entered the OIA system, those cases are not included in these computations of length of time to select a neutral arbitrator.



1. Cases with No Delays

There were 292 cases where a neutral arbitrator was selected in 2012 in which there was no delay. Under the *Rules*, the maximum number of days to select a neutral arbitrator when there is no delay is 33 days. The average number of days to select a neutral arbitrator in those cases is 24 days, the mode is 23 days, the median is 24 days, and the range is 1-41 days. This category represents 52% of all neutral arbitrators selected in 2012.

2. Cases with Postponements

There were 237 cases where a neutral arbitrator was selected in 2012 and the only delay was a 90 day postponement and/or an OIA extension of the deadline under Rule 28. This includes cases where the request for the postponement was made in prior years, but the neutral arbitrator was actually selected in 2012. Under the *Rules*, the maximum number of days to select a neutral arbitrator when there is a 90 day postponement is 123 days. The average number of days to select a neutral arbitrator in those cases is 108 days, the mode is 113 days, the median is

³⁶In the case which took 41 days to select a neutral arbitrator without party delay, we sent the LPA to the wrong address (the transmission form and demand for arbitration had different addresses). When we called the claimant attorney before the deadline, we discovered the mistake, sent out another LPA, and gave the claimant attorney the required time.

114 days, and the range is 24 - 209 days.³⁷ This category represents 42% of all cases which selected a neutral arbitrator in 2012.

3. Cases with Disqualifications

There were 12 cases where a neutral arbitrator was selected in 2012 and the only delay was that one or more neutral arbitrators were disqualified by a party. Again, this includes cases where a disqualification was made in prior years. Under the *Rules*, the maximum number of days to select a neutral arbitrator is 96, if there is only one disqualification.³⁸ The average number of days to select a neutral arbitrator in the 12 cases is 63 days, the median is 58 days, the mode is 49, and the range is 39 – 125 days.³⁹ Disqualification only cases represent 2% of all cases which selected a neutral arbitrator in 2012.

4. Cases with Postponements and Disqualifications

There were 21 cases where a neutral arbitrator was selected in 2012 after a postponement and the disqualification of a neutral arbitrator. Again, this includes cases where a postponement or disqualification was made in prior years. Under the *Rules*, the maximum number of days to select a neutral arbitrator if there is both a 90 day postponement and a single disqualification is 186 days. The average number of days to select a neutral arbitrator in these cases is 175 days, the mode is 152, the median is 158 days, and the range is 73 - 384 days. These cases represent 4% of all cases which selected a neutral arbitrator in 2012.

5. Average Time for All Cases

The average number of days to select a neutral arbitrator in all of these cases is 66 days. For purposes of comparison, the California Supreme Court stated in *Engalla vs. Permanente*

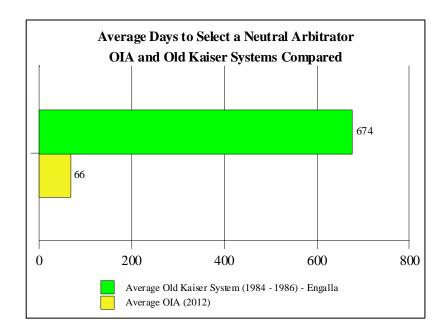
³⁷In the case that took 209 days for a neutral arbitrator to be selected the claimant attorney first obtained a 90 day postponement, and then the parties stipulated under Rule 28 to another 90 day extension in an attempt to settle the case.

³⁸The 96 days is comprised of the 33 days to select the first neutral arbitrator; the 30 days for the statutory periods for disclosure, disqualification, and service under the California Code of Civil Procedure; and then 33 days to select the second neutral arbitrator. The amount of time increases if there is more than one disqualification.

³⁹In the case where a neutral arbitrator was selected after 125 days, the first neutral arbitrator served a supplemental disclosure one month later, continuing the time for disqualification. The claimant attorney disqualified two neutral arbitrators before the third was appointed.

⁴⁰In the case that took 384 days to select a neutral arbitrator, the claimant attorney first obtained a 90 day postponement and then disqualified four neutral arbitrators. The respondent attorney also disqualified a neutral arbitrator. After five neutral arbitrators had been disqualified, the claimant attorney filed an action in federal court to enjoin the arbitration (which was dismissed), while the respondent attorney filed a petition in State court to select a neutral arbitrator. After five months, the parties stipulated to a neutral arbitrator and the court signed the order.

*Medical Group*⁴¹ that the old Kaiser system averaged 674 days to select a neutral arbitrator over a period of two years in the 1980's. Thus, as shown on the following chart, in 2012, the OIA system is ten times faster.



F. Cases With Party Arbitrators

In medical malpractice cases in which the claimed damages exceed \$200,000, a California statute gives parties a right to proceed with three arbitrators: one neutral arbitrator and two party arbitrators. The parties may waive this right. The Blue Ribbon Panel (BRP) that gave rise to the OIA questioned whether the value added by party arbitrators justified their expense and the delay associated with two more participants in the arbitration process. The BRP therefore suggested that the system create incentives for cases to proceed with one neutral arbitrator.

Rules 14 and 15 provide such an incentive. Kaiser pays the full cost of the neutral arbitrator if the claimant waives the statutory right to a party arbitrator, as well as any court challenge to the arbitrator on the basis that Kaiser paid him/her. If both Kaiser and the claimant waive party arbitrators, the case proceeds with a single neutral arbitrator.

Few party arbitrators are being used in the OIA system. In 2012, party arbitrators signed the award in only 2 of the 86 cases in which the neutral arbitrator made an award. The remaining

⁴¹15 Cal. 4th 951, 64 Cal. Rptr. 2d 843, 938 P.2d 903. The California Supreme Court's criticism of the then self-administered Kaiser arbitration system lead to the creation of the Blue Ribbon Panel.

⁴²California Health & Safety Code §1373.19.

84 cases were decided by a single neutral arbitrator. The two cases with party arbitrators closed in 500 and 858 days after hearings that were decided in favor of Kaiser. 43

Of the cases that remained open at the end of 2012, party arbitrators had been designated in 3 of them. In one of them, the OIA had designations from both parties; in the other two, only one side had designated a party arbitrator.

VI. MAINTAINING THE CASE TIMETABLE

This section briefly summarizes the methods for monitoring compliance with deadlines and then looks at actual compliance with deadlines at various points during the arbitration process.

The OIA monitors its cases in two different ways. First, when a case enters the system, the OIA computer system calendars a reminder for 12 months. As discussed in Section VII, most cases close before then. For those that remain, the OIA attorneys call the neutral arbitrators to ensure that the hearing is still on calendar and the case is on track to be closed in compliance with the *Rules*. In addition, the Independent Administrator holds monthly meetings to discuss the status of all cases open more than 15 months. Cases that fall into this category generally require more OIA contact for a number of reasons, *e.g.*, a claimant with a continuing medical problem which makes scheduling the hearing and maintaining scheduled dates difficult or the recusal or death of the neutral arbitrator late in the case and/or right before the scheduled hearing. OIA attorneys also review a neutral arbitrator's open cases when they offer him or her new cases.

In addition, through its software, the OIA tracks whether the key events set out in the *Rules* – service of the arbitrator's disclosure statement, the arbitration management conference, the mandatory settlement meeting, and the hearing – occur on time. If arbitrators fail to notify the OIA that a key event has taken place by its deadline, the OIA contacts them by phone, letter, or e-mail and asks for confirmation that it has occurred. In most cases, it has and arbitrators confirm in writing. When it has not, it is rapidly scheduled. In some cases, the OIA contacts neutral arbitrators a second time, asking for confirmation. The second notice warns arbitrators that, if they do not provide confirmation that the event took place, the OIA will remove their names from the OIA panel until confirmation is received.

In a few cases, neutral arbitrators have not responded to a second communication. In those cases, the neutral arbitrators are suspended – i.e., the OIA removes the neutral arbitrator's name from the OIA panel – until they take the necessary action. Thus, neutrals are not listed on any LPA when they are suspended and cannot be jointly selected by the parties. As detailed in the following sections, 3 different neutral arbitrators were each suspended once in 2012. No

⁴³Cases with party arbitrators often take longer to have the arbitration hearing. The average for all cases to close after a hearing is 558 days. (See generally Section VII.)

neutral arbitrator was still suspended at the end of the year. Two of the suspensions were caused by the neutral arbitrator's failure to hold a timely Arbitration Management Conference (AMC) and one was for failure to provide fee information as required by California law. See Section VIII.C.3.

A. Neutral Arbitrator's Disclosure Statement

Once neutral arbitrators have been selected, California law requires that they make written disclosures to the parties within ten days. The *Rules* require neutral arbitrators to serve the OIA with a copy of these disclosures. The OIA monitors all cases to ensure that timely disclosures are made.

B. Arbitration Management Conference

The *Rules* require the neutral arbitrator to hold an AMC within 60 days of his or her selection.⁴⁴ Neutral arbitrators rated this feature of the OIA system second highest of any in their questionnaire responses. (See Section X.B.)

Neutrals return the AMC form to the OIA within five days of the conference. The schedule set forth on the form establishes the deadlines for the rest of the case. It also allows the OIA to see that the case has been scheduled to finish within the time allowed by the *Rules*, usually 18 months. Receipt of the form is therefore important. Two neutrals were suspended for failing to return an AMC form. Both complied by the end of the year.

C. Mandatory Settlement Meeting

Rule 26 instructs the parties to hold a mandatory settlement meeting (MSM) within six months of the AMC. It states that the neutral arbitrator is not present at this meeting. ⁴⁵ The OIA provides the parties with an MSM form to fill out and return, stating that the meeting took place and its result. In 2012, the OIA received notice from the parties in 296 cases that they have held an MSM. Thirty-four of them reported that the case had settled at the MSM. Three of these cases involved a *pro per* claimant. In 24 cases, neither party returned the MSM form to the OIA by the end of 2012.

⁴⁴Exhibit B. Rule 25.

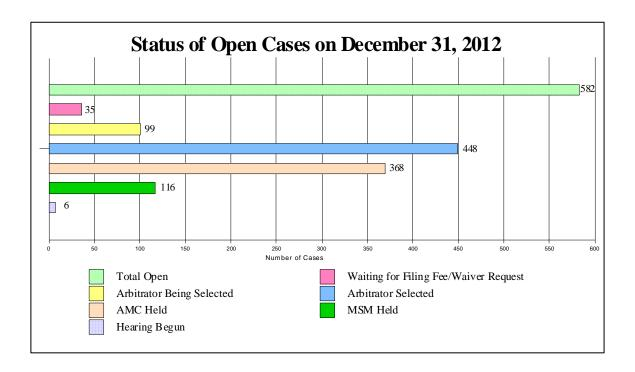
⁴⁵As the settlement meeting is supposed to be conducted without the appointed neutral arbitrator and in a form agreed upon by the parties, the OIA has no real way to track whether the event has occurred except for receiving the forms from the parties. While letters are sent to the parties, the OIA has no power to compel them to report or to meet. A neutral arbitrator, on the other hand, can order the parties to meet if a party complains that the other side refuses to do so.

D. Hearing, Award, and the Aftermath

The neutral arbitrator is responsible for ensuring that the hearing occurs and an award is served within the time limits set out in the *Rules*. One neutral arbitrator was suspended for failing to provide the amount of the fee and the fee allocation required by California Code of Civil Procedure §1281.96. The neutral arbitrator complied by the end of 2012.

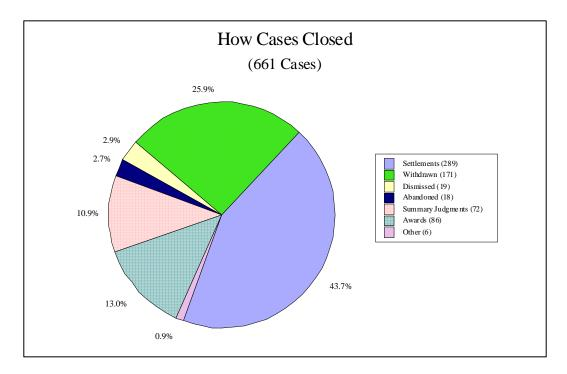
E. Status of Open Cases Administered by the OIA on December 31, 2012

On December 31, 2012, there were 582 open cases in the OIA system. In 35 of these cases, the LPA has not been sent because the filing fee has not yet been paid or waived. In 99 cases, the parties were in the process of selecting a neutral arbitrator. In 448 cases, a neutral arbitrator had been selected. Of these, the AMC had been held in 368. In 116 cases, the parties had held the MSM. In six cases, the hearing had begun, but either there were additional hearing days or the OIA had not yet been served with the award. The following chart illustrates the status of open cases.



VII. THE CASES THAT CLOSED

In 2012, 661 cases closed. Cases close either because of (1) action by the parties (cases that are settled, withdrawn, or abandoned for non-payment of fees), or (2) action of the neutral arbitrator (cases are dismissed, summary judgment is granted, or cases are decided after a hearing). This discussion begins on page 26 and looks at each of these methods, how many closed, and how long it took. The discussion of cases that closed after a hearing also includes the results: who won and who lost. The following chart displays how cases closed, while the chart on page 25 shows the length of time to close, again by manner of closure.⁴⁶

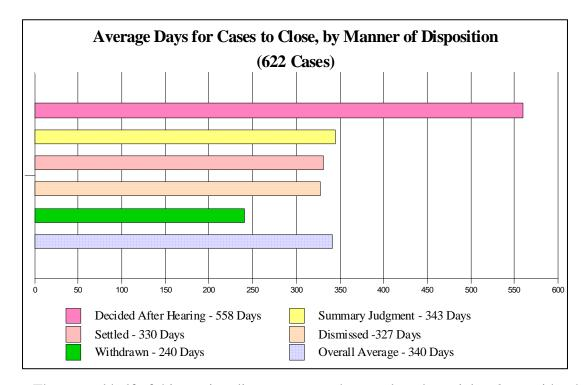


As shown on the following chart, cases closed on average in 340 days, or 11 months. ⁴⁷ This includes all cases regardless of procedure: regular, expedited, complex, extraordinary, and

⁴⁶There were 6 cases that closed because the case was consolidated with another, had a split outcome, or judgment on the pleadings. (A split outcome means that there was more than one claimant and they had different outcomes.) As they represent less than one percent of the total of all closed cases, they are not further discussed in this section.

⁴⁷As mentioned before, the OIA does not begin measuring the time until the fee is either paid or waived. Therefore, the next chart refers to 622 closed cases, not 661. It excludes 18 abandoned cases, 19 cases that were withdrawn or settled before the fee was paid, and 2 cases that were consolidated or closed other ways.

cases whose deadlines were extended under Rule 28. The median is 326 days. The mode is 238 days. The range is 0 - 1,266 days. One case closed late.⁴⁸

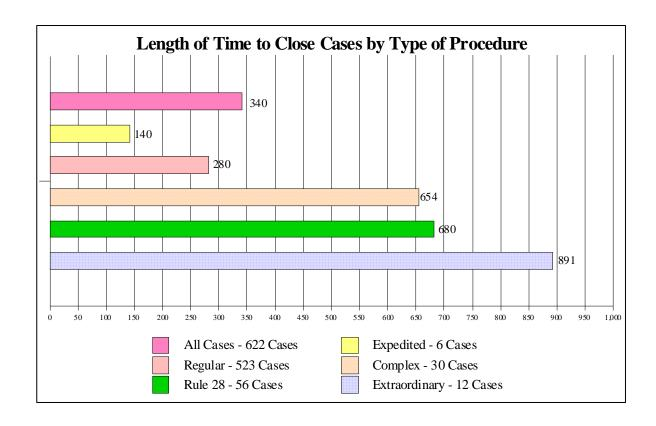


The second half of this section discusses cases that employed special *Rules* to either have the cases decided faster or slower than most. This begins on page 28. Under the *Rules*, cases must ordinarily be completed within 18 months. Nearly 90% of the cases are closed within this period, and 60% close in a year or less. If a claimant needs a case decided in less time, the case can be expedited. If the case needs more than 18 months, the parties can classify the case as complex or extraordinary, or the neutral arbitrator can order the deadline to be extended for good cause under Rule 28.⁴⁹

The following chart shows the average time to close by type of procedure.

⁴⁸The case that closed late was eight days late. When the OIA contacted the neutral arbitrator before the hearing date, it was informed that the case had closed. The OIA spent the next month following up with both the claimant and respondent attorneys, trying to confirm the status of the case and to obtain something in writing that the case was either settled or withdrawn.

⁴⁹Complex cases can also be the subject of a Rule 28 extension if it turns out the case requires more than 30 months to close. They are also included in the discussion of complex cases. Five cases that closed in 2012 were both complex and the subject of a Rule 28 extension. They are included in both Sections VII.B.2 and VII.B.4 and in the chart on the following page.



A. How Cases Closed

1. Settlements – 44% of Closures

During 2012, 289 of the 622 cases settled. This represents 44% of the cases closed during the year. The average time to settlement was 330 days, or about a year. The median is 318, the mode is 350, and the range is 0 - 1,266 days. In 27 settled cases (9%), the claimant was in *pro per*. Thirty-four cases closed at the mandatory settlement meeting.

2. Withdrawn Cases – 26% of Closures

In 2012, the OIA received notice that 171 claimants had withdrawn their claims. In 58 (34%) of these cases, the claimant was in *pro per*. Withdrawals take place for many reasons. We categorize a case as withdrawn when a claimant writes us a letter withdrawing the claim, or when

⁵⁰The case that took 1,266 days to settle had the date for a motion for summary judgment continued and its hearing dates continued several times. Although the claimant attorney had originally selected a party arbitrator, the respondent attorney never did. The original claimant attorney left the case after three years.

we receive a dismissal without prejudice from the parties. When we receive a "dismissal with prejudice," we call the parties to ask whether the case was "withdrawn," meaning voluntarily dismissed, or "settled" and enter the closure accordingly. Twenty-six percent of closed cases were withdrawn.

The average time for a party to withdraw a claim in 2012 is 240 days. The median is 226 days. The mode is 47 days, and the range is 5 - 1,244 days.⁵¹

3. Abandoned Cases – 3% of Closures

Claimants failed to either pay the filing fee or obtain a waiver in 18 cases.⁵² These cases were deemed abandoned for non-payment. In 12 of the 18 cases, the claimants were in *pro per*. Before claimants are excluded from this system for not paying the filing fee, they receive four notices from the OIA and are offered the opportunity to apply for fee waivers.

4. Dismissed Cases – 3% of Closures

In 2012, neutral arbitrators dismissed 19 cases. Neutral arbitrators dismiss cases if the claimant fails to respond to hearing notices or otherwise to conform to the *Rules* or applicable statutes. Fifteen of these closed cases involved *pro pers*.

5. Summary Judgment – 11% of Closures

In 2012, 72 cases were decided by summary judgments granted to the respondent. In 57 of these cases (79%), the claimant was in *pro per*. Failing to have an expert witness (20 cases), failing to file an opposition (30 cases), exceeding the statute of limitations (8 cases), and no triable issue of fact (14 cases) were the most common reasons given by the neutrals in their written decisions for granting summary judgment. The reasons parallel summary judgments granted in the courts.

⁵¹In the case that took 1,244 days before it was withdrawn, the claimant was initially represented by counsel. It was designated complex when the claimant attorney filed a complaint against the company that made the drug Kaiser prescribed for claimant. Three years after filing the demand for arbitration, the claimant attorney resigned from the case. The claimant unsuccessfully tried to find new counsel. About a year after the claimant attorney resigned, the respondent attorney moved for summary judgment and the claimant withdrew the demand.

⁵²The arbitration filing fee is \$150 regardless of the number of claimants or claims. This is significantly lower than court filing fees except for small claims court. If a Kaiser member's claim is within the small claims court's jurisdiction of \$10,000, the claim is not subject to arbitration. Both the OIA and Kaiser inform these claimants of their right to go to small claims court.

The average number of days to closure of a case by summary judgment in 2012 is 343 days. The median is 331 days. The mode is 238. The range is 157 - 628 days.⁵³

6. Cases Decided After Hearing – 13% of Closures

a. Who Won

Thirteen percent of all cases closed in 2012 (86 of 661) proceeded through a full arbitration hearing to an award. Judgment was for Kaiser in 58 of these cases, or 67%. In five of these cases, the claimant was in *pro per*. The claimant prevailed in 28 of them, or 33%. One was a *pro per* claimant.

b. How Much Claimants Won

Twenty-eight cases resulted in awards to claimants. One claimant was awarded \$2,528,570. The range of relief is \$8,550 – \$2,528,570. The average amount of an award is \$362,161. The median is \$258,913. The mode is \$130,000. A list of the awards made in 2012 is attached as Exhibit G.

c. How Long It Took

The 86 cases that proceeded to a hearing in 2012, on average, closed in 558 days. The median is 522 days. The mode is 398 days. The range is 87 - 1,221 days. The cases that go to a hearing are the most likely to employ the special procedures discussed in Section VII.B to give the parties extra time. If only regular cases are considered the average is 433 days.

B. Cases Using Special Procedures

1. Expedited Procedures

The *Rules* include provisions for cases which need to be expedited, that is, resolved in less time than 18 months. Grounds for expediting a case include a claimant's illness or condition

⁵³In the case that took 628 days before summary judgment was granted, the claimant was unrepresented, though assisted by a friend, pursuant to Rule 54. The case was delayed because the claimant's condition, including surgeries, hospitalizations, infections and temporary paralysis, required continuances and because the first neutral arbitrator died.

⁵⁴The case that took 1,221 days to close after a hearing was originally designated complex because the parties waited for state court actions to be decided. When the claimant attorney became ill around the time the hearing was to be held, the case was designated extraordinary.

raising substantial medical doubt of survival, a claimant's need for a drug or medical procedure, or other good cause.⁵⁵

In 2012, claimants in seven cases requested that their cases be resolved in less than the standard 18 months. All of the requests were made to the OIA, which granted all of them. Kaiser objected to one of the requests.

The OIA had three open expedited cases on January 1, 2012. Six expedited cases closed in 2012, including the cases that were open at the beginning of the year. Four cases settled, one was withdrawn, and one was decided after a hearing in favor of Kaiser.⁵⁶ The average for the six cases to close is 140 days (less than five months), the median is 121 days, and the range is from 56 to 298 days, or ten months. Two expedited cases remained open at the end of 2012.

Although originally designed to decide benefit claims quickly, none of the expedited cases in 2012 involved benefit or coverage issues.

2. Complex Procedures

The *Rules* also include provisions for cases that need more time. In complex cases, the parties believe that they need 24 – 30 months.⁵⁷ In 2012, 27 cases were designated as complex. The designation does not have to occur at the beginning of a case. It may be made as the case proceeds and the parties develop a better sense of what evidence they need. There were additional complex cases open that had been previously designated. Thirty complex cases closed in 2012. The average length of time for complex matters to close in 2012 is 654 days, about 22 months. The median is 654 days. The range is from 357 to 968 days (about 32 months).⁵⁸

3. Extraordinary Procedures

Extraordinary cases need more than 30 months for resolution.⁵⁹ Eleven cases were designated extraordinary in 2012 and there were additional cases open that had been previously designated. Twelve cases closed this year. Five settled, one was withdrawn, and six were decided

⁵⁵Exhibit B, Rules 33 – 36.

⁵⁶Two cases no longer required expedited status treatment and had their designations changed in 2012.

⁵⁷Exhibit B, Rule 24(b).

⁵⁸In the complex case that took 968 days to close, the claimant was unrepresented when the respondent attorney moved for summary judgment. The neutral arbitrator gave the claimant more time to try to get an attorney and then gave the claimant attorney time to learn about the case. The motion was denied and a series of discovery issues were subsequently raised and then resolved. The neutral arbitrator granted an extension of the 30 month deadline to give counsel enough time to prepare post hearing briefs.

⁵⁹Exhibit B. Rule 24(c).

after a hearing with awards for respondent. The average number of days for an extraordinary case to close is 891 days, or 29 months. The range is 524 - 1,244 days (41 months).

4. Rule 28 Extensions of Time to Close Cases

Rule 28 allows neutral arbitrators to extend the deadline for a case to close past the eighteen month deadline if there are "extraordinary circumstances" that warrant it. In 2012, the neutral arbitrators made Rule 28 determinations of "extraordinary circumstances" in 66 cases and extended these cases beyond their limit. In addition, 42 cases remained open at the beginning of 2012. At the end of 2012, 48 cases remained open, 1 was designated extraordinary, and 59 cases closed during the year. The average time in 2012 to close cases with a Rule 28 order is 670 days, about 22 months. The median is 628 days. The mode is 468 days. The range is 158 - 1,266 days.

According to the neutral arbitrator orders granting the extension, the claimant's side requested 23, respondent's side requested 2, and the parties stipulated 7 times. Extensions were ordered 8 times over the respondents' objections and never over the claimants' objections. Thirteen orders noted that there was no objection. Forty-one orders recited there was good cause or extraordinary circumstances. Where neutral arbitrators gave specific reason, the most common reason (seven orders) was discovery problems, followed by unexpected trial schedules and procedural difficulties (six each).

VIII. THE COST OF ARBITRATIONS IN THE OIA SYSTEM

A. What Fees Exist in OIA Arbitrations

Whether a claimant is in court or in private arbitration, a claimant faces certain fees. In an OIA arbitration, in addition to attorney's fees and fees for expert witnesses, a claimant must pay a \$150 arbitration filing fee and half of the neutral arbitrator's fees. State law provides that neutral arbitrator's fees should be divided equally between the claimant and the respondent. In addition, state law provides that if the claim is for more than \$200,000, the matter will be heard by an arbitration panel, which consists of three arbitrators – a single neutral arbitrator and two party arbitrators, one selected by each side. Parties may waive their right to party arbitrators.

 $^{^{60}}$ The extraordinary case that took 1,244 days to close is discussed in footnote 50 discussing withdrawn cases.

⁶¹The case with a Rule 28 extension that took 1,266 days to close is discussed in footnote 50 about settled cases.

⁶²California Code of Civil Procedure § 1284.2.

The OIA system provides mechanisms for a claimant to request a waiver of either the \$150 arbitration filing fee and/or the claimant's portion of the neutral arbitrator's fees and expenses. These provisions are discussed below. When claimants ask for waiver information, they receive information about the types of waiver and the waiver forms. The claimants can thus choose which waiver(s) they want to submit.

B. Mechanisms Claimants Have to Avoid These Fees

There are three mechanisms for waiving some or all of these fees. The first two are based on financial need and required by statute. The third is open to everyone and is voluntary on Kaiser's part.

1. How to Waive Only the \$150 Arbitration Filing Fee

This waiver is available to individuals whose gross monthly income is less than three times the national poverty guidelines. It was created by statute after the OIA began. If granted, the OIA's \$150 arbitration fee is waived. The OIA informs claimants of the existence of this waiver in the first letter we send to them. They have 75 days to submit the form, from the date the OIA receives their demands for arbitration. According to statute and Rule 12, this completed form is confidential and only the claimant and claimant's attorney know if a request for the waiver was made or granted.

2. How to Waive Both the Arbitration Filing Fee and the Neutral Arbitrators' Fees and Expenses

This type of fee waiver, which has existed since the OIA was created and is required by state law, depends upon the claimants' ability to afford the cost of the arbitration filing fee and the neutral arbitrators' fees. Claimants must disclose certain information about their income and expenses. If this waiver is granted, a claimant does not have to pay either the neutral arbitrator's fees or the OIA's \$150 arbitration filing fee, even if the claimant has a party arbitrator. This waiver form is based on the form used by the state court to allow a plaintiff to proceed *in forma pauperis*, but changed to make it simpler to understand. According to the *Rules*, the form is served on both the OIA and Kaiser. Kaiser has the opportunity to object before the OIA decides whether to grant this waiver.⁶⁴ A claimant who obtains this waiver is still entitled to have a party arbitrator, but must pay for the party arbitrator.

⁶³California Code of Civil Procedure §1284.3; Exhibit B, Rule 12.

⁶⁴See Exhibit B, Rule 13.

3. How to Waive Only the Neutral Arbitrators' Fees and Expenses

As discussed above, the *Rules* contain provisions to shift to Kaiser the claimants' portion of the neutral arbitrators' fees and expenses. For claims under \$200,000, the claimant must agree in writing not to object later that the arbitration was unfair because Kaiser paid the fees and expenses of the neutral arbitrator. For claims over \$200,000, the claimant must also agree not to use a party arbitrator. No financial information is required. The waiver forms are served on Kaiser, the neutral arbitrator, and the OIA.

C. Number of Cases in Which Claimants Have Shifted Their Fees

1. The \$150 Arbitration Filing Fee

In 2012, the OIA received 54 completed forms requesting waiver of the \$150 filing fee. The OIA granted 48 and denied 6.⁶⁷ Twenty-four of these claimants received both a waiver of the \$150 arbitration filing fee and the waiver of the filing fee and neutral arbitrators' fees and expenses. By obtaining the waiver of the filing fee, the neutral arbitrator selection process can begin immediately, without waiting for the second waiver to be granted.

2. The \$150 Arbitration Filing Fee and the Neutral Arbitrators' Fees and Expenses

In 2012, the OIA received 59 completed fee waiver applications and 4 remained from the prior year. The OIA granted 58 waivers of the arbitration filing fee and neutral arbitrators' fees, denied 1, and 4 remain to be decided. Kaiser did not object to any request.

3. The Neutral Arbitrators' Fees and Expenses

Arbitration providers such as the OIA are required to disclose neutral arbitrators' fees and fee allocation for closed cases that they received after January 1, 2003.⁶⁸ We received fee information from neutral arbitrators in 546 cases that closed in 2012.

Of these 546 cases, 460 (84%) reported that fees were allocated 100% to Kaiser. Thirty-seven (7%) reported that no fees were charged. Forty-eight (9%) reported that the fees were split 50/50. There was also one case in which fees were allocated in some other arrangement. Of the

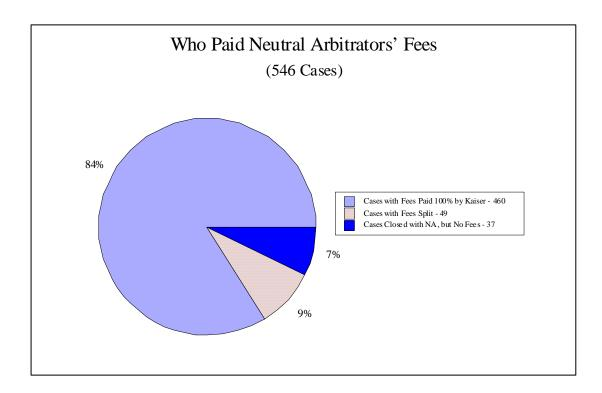
⁶⁵See Exhibit B, Rules 14 and 15.

⁶⁶If the claimant waives their right to a party arbitrator but Kaiser wants to proceed with party arbitrators, then Kaiser will still pay 100% of the neutral arbitrator's fees and expenses.

⁶⁷Five had the other fee waiver granted while the other one paid the fee.

⁶⁸California Code of Civil Procedure §1281.9.

509 cases where the neutral arbitrators charged fees, Kaiser paid all of the neutral arbitrators' fees in 90% of the cases. As shown in the following chart, claimants paid neutral fees in only 9% of cases that closed in 2012 with a neutral arbitrator in place.



D. The Fees Charged by Neutral Arbitrators

Members of the OIA pool set their own fees. They are allowed to raise their fees once a year, but the increases do not affect cases on which they have begun to serve. The fees range from \$150/hour to \$900/hour. The average hourly fee is \$426, the median is \$410, and the mode is \$400. Some neutral arbitrators also offer a daily fee. This ranges from \$1,000/day to \$9,000/day. The average daily fee is \$3,756, the median is \$3,200, and the mode is \$5,000.

Looking at the 509 cases in which neutral arbitrators charged fees, the average neutral arbitrator fee is \$6,913.44. The median is \$1,800 and the mode is \$725. This excludes the 37 cases in which there are no fees. The average for all cases, including those with no fees, is \$6,444.95.

The arbitrators' fees described in the last paragraph include many cases where the neutral arbitrator performed relatively little work. If only the cases where the neutral arbitrator wrote an award are considered, the average neutral arbitrator fee is \$24,632.26, the median is \$21,255 and the mode is \$10,800. The range is \$2,250 – \$89,635.32.

IX. ANALYSIS OF STATISTICS FOR LIEN CASES

This section applies only to the lien cases that are in the OIA system. In lien cases, unlike the other demands for arbitration, Kaiser makes the demand against a member to recoup the costs of its medical care where Kaiser asserts the member has recovered something from a third party, as in a car accident. Kaiser submitted 11 demands for arbitration based on liens in 2012. Geographically, all of them came from Northern California.

A. Demands for Arbitration Submitted by Kaiser to the OIA

1. Length of Time Kaiser Takes to Submit Demands to the OIA

Under the *Rules*, Kaiser must submit a demand for arbitration to the OIA within 10 days of serving the demand on the member. In 2012, the average length of time that Kaiser took to submit demands to the OIA is 40 days. The mode is 7. The median is 21 days. The range is 0-150 days. Four of the lien cases were submitted to the OIA in a timely manner. If only the seven "late" cases are considered, the average is 60 days, the median is 35, and the range is 15-150. It takes Kaiser longer to submit these demands than the demands it receives from members.

2. Members With and Without Attorneys

Members were represented by counsel in 64% of the lien cases the OIA administered in 2012 (7 of 11). In 36% of cases, the members represented themselves.

B. Selection of the Neutral Arbitrators

In 2012, neutral arbitrators were selected in 6 cases. For an explanation of the selection process, please see Section V. In 2012, Kaiser withdrew two cases without a neutral arbitrator in place. The parties settled one case without a neutral arbitrator in place. In one of the cases that was withdrawn, the member was not represented by counsel.

1. Joint Selections vs. Strike and Rank Selections

None of the neutral arbitrators selected in lien cases were jointly selected.

2. Cases with Postponements of Time to Select Neutral Arbitrators

There were five cases in 2012 where the parties obtained a Rule 21 postponement of the time to return their responses to the LPA. The members requested all of the postponements.

Of the five cases where the parties received a postponement to select a neutral arbitrator, one case now has a neutral arbitrator in place. Two cases closed before a neutral arbitrator was ever selected. For the last two, the deadline to select the neutral arbitrator is after 2012.

3. Cases with Disqualifications

In 2012, no neutral arbitrator was disqualified.

4. Length of Time to Select a Neutral Arbitrator

This section sets out the length of time to select a neutral arbitrator in six cases based upon how the neutral arbitrators were selected: those with no delay in selecting the neutral arbitrator and those with a postponement. Finally, we give the overall average for the six cases.

a. Cases with No Delays

There were five cases where a neutral arbitrator was selected in 2012 in which there was no delay. Under the *Rules*, the maximum number of days to select a neutral arbitrator when there is no delay is 33 days. The average number of days to select a neutral arbitrator in those cases is 23 days, the median is 23 days, and the range is 21 - 26 days. This category represents 83% of all selections.

b. Cases with Postponements

There was one case where the only delay was a 90 day postponement. In that case, the neutral arbitrator was selected in 116 days. This category represents 17% of all cases which selected a neutral arbitrator in 2012.

c. Average Time for All Cases

The average number of days to select a neutral arbitrator in all of these cases is 39 days.

5. Cases With Party Arbitrators

No lien case has ever had party arbitrators.

C. Maintaining the Case Timetable

1. Suspensions

No neutral arbitrator was suspended in a lien case in 2012.

2. Mandatory Settlement Meeting

The OIA received notice from the parties in three cases that they held an MSM. One lien case settled at the MSM.

3. Status of Open Lien Cases Administered by the OIA on December 31, 2012

On December 31, 2012, there were seven open lien cases in the OIA system. Two were in the process of selecting the neutral arbitrators. An arbitration management conference had been held in three. The arbitration was held in one, but the award was not yet served.

D. The Cases That Closed

In 2012, seven lien cases closed. Cases close either because of (1) action by the parties (cases that are settled, withdrawn, or abandoned), or (2) action of the neutral arbitrator (cases are decided after a hearing). No case was dismissed or decided by summary judgment. This discussion looks at each of these methods, how many closed, and how long it took. The discussion of cases that closed after a hearing also includes the results: who won and how much.

Cases closed on average in 123 days, or 4 months. The median is 104 days. The range is 27 – 261 days. No case closed late.

1. How Cases Closed

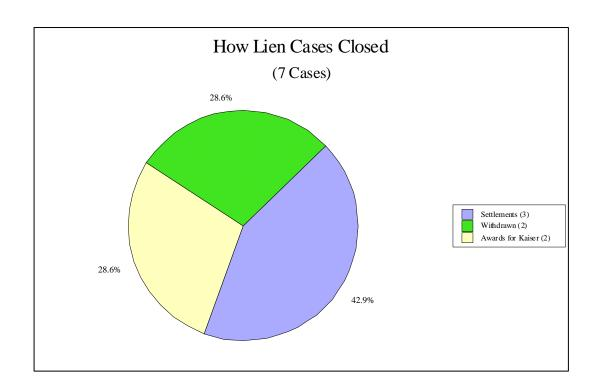
a. Settlements – 43% of Closures

During 2012, three of the seven cases settled. The average time to settlement was 144 days, or less than five months. The cases closed in 27 and 261 days.⁶⁹ In one case, the member was in *pro per*.

b. Withdrawn Cases – 29% of Closures

In 2012, the OIA received notice that Kaiser withdrew two claims. The member was in *pro per* in one case. Kaiser withdrew the cases in 45 and 59 days.

⁶⁹One case never started the process because the Kaiser attorney failed to provide proof that the demand had been served on the member.



c. Cases Decided After Hearing – 29% of Closures

i. Who Won

Kaiser won both cases that proceeded through a full arbitration hearing to an award. In one, the member was in *pro per*.

ii. How Much Kaiser Won

Kaiser received awards for \$10,333 and \$37,126.53. See Exhibit G.

iii. How Long It Took

The two cases that proceeded to a hearing in 2012 closed in 149 and 196 days.

2. Cases Using Special Procedures

For a discussion of expedited, complex, and extraordinary procedures or Rule 28 extensions, see Section VII.B. No lien case has ever been designated expedited or extraordinary. In 2012, there was no case that was designated complex and no neutral arbitrator used Rule 28 to extend the time for a case to close.

E. The Cost of Arbitrations in the OIA System

1. Number of Lien Cases in Which Members Have Shifted Their Neutral Fees

We have fee information in four cases. Of these four cases, two reported that the fees were allocated 100% to Kaiser. One reported that the fees were split 50/50. One reported that there were no fees.

2. The Fees Charged by Neutral Arbitrators

In the three cases for which we have information, the neutral arbitrators charged \$2,750, \$3,167.50, and \$4,840. In the first and third cases, the neutral arbitrator wrote an award.

X. EVALUATIONS OF NEUTRAL ARBITRATORS AND THE OIA SYSTEM

At the end of a case where a neutral arbitrator has been selected, the OIA sends forms to the parties to allow them to evaluate the neutral arbitrator. It also sends a different form to the neutral arbitrator to ask his or her opinions about the OIA system, suggestions for improvement, and comparison between the OIA and the court system. Beginning in 2009, the OIA began sending the parties an abbreviated form similar to the form sent to the neutral arbitrators. This section discusses the highlights of the responses we received in 2012 from the parties and the arbitrators. The complete statistics and copies of the forms are set out in Exhibits H, I, and J, respectively. This section considers all evaluations returned in all cases, including lien claims.

A. The Parties Evaluate the Neutral Arbitrators

Under Rule 49, at the close of an arbitration in which a neutral arbitrator has been appointed and held an arbitration management conference, the OIA sends an evaluation form to each attorney. If the claimant did not have an attorney, we send an evaluation to the claimant. The form asks them to evaluate their experience with the neutral arbitrator in the matter in 11 different categories including fairness, impartiality, respect shown for all parties, timely response to communications, understanding of the law and facts of the case, and fees charged. Most important, they are asked whether they would recommend this neutral to another person with a similar case. The inquiries appear in the form of statements, and all responses appear on a scale of agreement to disagreement with 5 being agreement and 1 disagreement. The evaluations are anonymous, though the people filling it out are asked to identify themselves by category and how the case closed.

⁷⁰If the member fails to appear in a lien arbitration, Kaiser will pay the neutral arbitrators's entire fee. See Exhibit B, Rule 15.e.iii.

During 2012, the OIA sent out 730 evaluations and received 336 responses in return, or 46%.⁷¹ One-hundred-fourteen identified themselves as claimants (11) or claimants' counsel (103), and 217 identified themselves as respondent's counsel. Five did not specify a side.⁷²

The responses have been quite positive overall, and they are encouragingly similar for both sides. In 2012, the mode and median for all attorneys for all questions was 5. The mode is important because it means that the most common answer to all the questions was the most favorable response possible.

Here are the responses to some of the inquiries.

Item 2: "The neutral arbitrator treated all parties with respect." – 4.8 Average

The average of all responses is 4.8 out of a possible maximum of 5. Claimants counsel average 4.7. *Pro pers* average 2.8. Respondents counsel average 4.9. The *pro per* mode is 5.

Item 5: "The neutral arbitrator explained procedures and decisions clearly." – 4.6 Average

The average of all responses is 4.6. Claimants counsel average 4.4. *Pro pers* average 2.4. Respondents counsel average 4.8. The *pro per* mode is 1.

Item 7: "The neutral arbitrator understood the facts of my case." – 4.5 Average

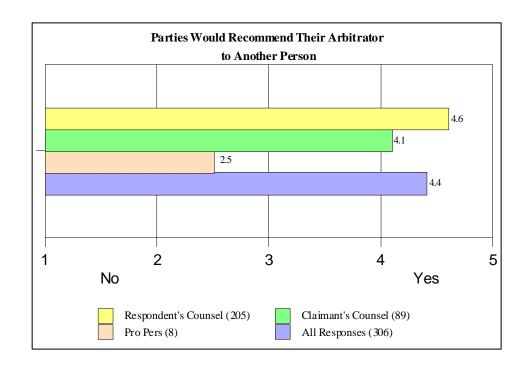
The average of all responses is 4.5. Claimants counsel average 4.2. *Pro pers* average 2.0. Respondents counsel average 4.8. The mode for *pro pers* is 1.

Item 11: "I would recommend this arbitrator to another person or another lawyer with a case like mine." -4.4 Average

The average on all responses to this question is 4.4. Claimants counsel average 4.1. *Pro pers* average 2.5. Respondents counsel average 4.6. The mode for *pro pers* is 1. The responses are shown on the following chart.

⁷¹The response rate has climbed from 28% in 2005. We received very few responses from claimants; only 12% returned an evaluation.

⁷²Their responses are included only in the overall averages.



B. The Neutral Arbitrators Evaluate the OIA System

Under Rule 48, when cases close, the neutral arbitrators complete questionnaires about their experiences with the *Rules* and with the overall system. The information is solicited to evaluate and improve the system. During 2012, the OIA sent questionnaires in 365 closed cases and received 333 responses.⁷³ The results continue to show a high degree of approval of, and satisfaction with, the *Rules* and the OIA.

The neutrals average 4.8 in saying that the procedures set out in the *Rules* had worked well in the specific case. The responses average 4.9 in saying that based on this experience they would participate in another arbitration in the OIA system. They average 4.9 in saying that the OIA had accommodated their questions and concerns in the specific case. The median and the mode for all questions are 5.

⁷³This report has previously reported that 661 cases closed in 2012. The OIA does not send questionnaires if the case closes without a neutral arbitrator in place or if the case closes soon after an arbitration management conference is held. This eliminates cases that settle or are withdrawn shortly after the arbitrator is selected. This policy took effect after the first year of mailing them. Large numbers of questionnaires were returned blank with a note from the neutral saying he or she had never met the parties and had nothing to say about the case.

The actual number returned in 2012 was 369. Thirty-six were blank and are not included in the following discussion.

The questionnaires also include two questions that ask arbitrators to check off features of the system which worked well or poorly in the specific case. The vast majority of those who responded were positive.

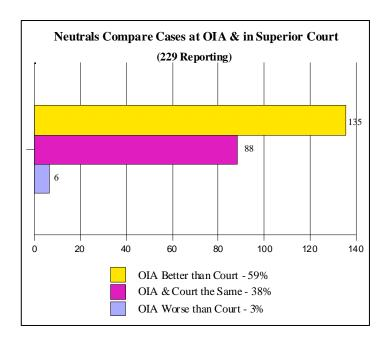
Neutral Arbitrators' Opinions Regarding OIA System

Feature of OIA System	Works Well	Needs Improvements		
Manner of neutral arbitrator's appointment	262	1		
Early Management Conference	257	1		
Availability of expedited proceedings	80	2		
Award within 15 business days of hearing closure	76	9		
Claimants' ability to have Kaiser pay neutral arbitrator	210	6		
System's rules overall	240	5		
Hearing within 18 months	131	0		
Availability of complex/extraordinary proceedings	52	0		

Finally, the questionnaires ask the neutrals whether they would rank the OIA experience as better or worse than or about the same as a similar case tried in court. For the fifth year in a row, a majority of the neutral arbitrators judged the system to be better than a court trial. Two-hundred-twenty-nine of the neutral arbitrators (229) made the comparison. One-hundred-thirty-five, or 59%, said the OIA experience was better. Eighty-eight, or 38%, said it was about the same. Only six (three percent) said the OIA experience was worse.

Those who believe it was better said it was faster, more convenient, and economical, and praised its flexibility to accommodate the needs of individual cases and parties. Four said it was fairer. One neutral arbitrator said it was easier to concentrate on just one case, another liked that attorneys did not "play to the audience," and a third like discussions with the party arbitrators. Three of the neutral arbitrators who rated it worse cited specific incidents in their particular cases. The other three said no changes were needed and gave positive or no comments. All six gave "5" as the answer to almost all of the questions.

Most of the comments overall praised the system, OIA, or *Rules*. Six neutral arbitrators still wanted more time to write the awards, six mentioned difficulties with *pro pers* in general, five said Kaiser was slow to pay, and three liked the use of email.



C. The Parties Evaluate the OIA System and Ease of Obtaining Medical Records

As previously mentioned, in 2009 the OIA began sending the parties who received an evaluation of the neutral arbitrator an additional one page evaluation of the OIA system and the ease of obtaining medical records. The form is similar to the form sent to the neutral arbitrators, differing in that it does not ask about items that work well or need work but does ask how well the procedures for obtaining medical records worked.

Once again, the form asks the recipients, on a scale from 1 to 5, whether they agree or disagree. A "5" is the highest level of agreement.

The OIA sent 730 evaluations and received 264 responses (36%).⁷⁴ One-hundred-six identified themselves as either claimants (9) or claimant attorneys (97), and 153 identified themselves as respondent's counsel. Five did not specify a side.⁷⁵

The responses for whether the procedures in general worked well and whether the OIA was responsive were quite positive for the attorneys. The mode and median is 5 for both. *Pro pers* gave much lower scores to all questions.

⁷⁴Thirty people returned blank forms.

⁷⁵Their responses are included only in the overall averages.

Item 1: "The procedures worked well in this particular case." 4.4 Average

The overall average is 4.4 out of 5. The average for claimant attorneys is 3.9, for *pro pers* 2.4, and for respondent attorneys 4.8. For *pro pers*, the mode and the median are 1.0.

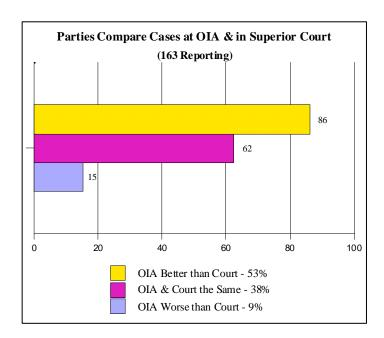
Item 2: "The procedure for obtaining medical records worked well." 4.2 Average

The average is 4.2 for all responses. The average for claimant attorneys is 3.5; for *pro pers*, 2.0; and respondent attorneys, 4.7. The mode for *pro pers* is 1.0, while it is 5.0 for claimant and respondent attorneys. The median is 4.0 for claimant attorneys, 1.0 for *pro pers*, and 5.0 for respondent attorneys.

Item 3: "The OIA was responsive to my questions and concerns." 4.7 Average

The overall average is 4.7. The average is 4.4 for claimant attorneys, 2.8 for *pro pers*, and 4.9 for respondent attorneys. The mode for *pro pers* is 1.0 and the median is 3.0.

The form also asked the parties if they have had a similar experience in Superior Court and, if so, to compare the two. Of the 163 people who made the comparison, 86 said it was better. Sixty-two said it was the same. Fifteen (11 claimant attorneys) said it was worse.



Those who said the OIA system was better for the most part did not give reasons. Those who did gave reasons similar to the neutral arbitrators, saying it was faster, less expensive, and more flexible. Two-thirds of the 15 who said it was worse did not give reasons, but gave their neutral arbitrators low marks on his/her evaluation. Three complained about the lack of a jury, one

wanted an appellate process, one wanted to eliminate summary judgment motions, and one wanted Kaiser to pay for experts.

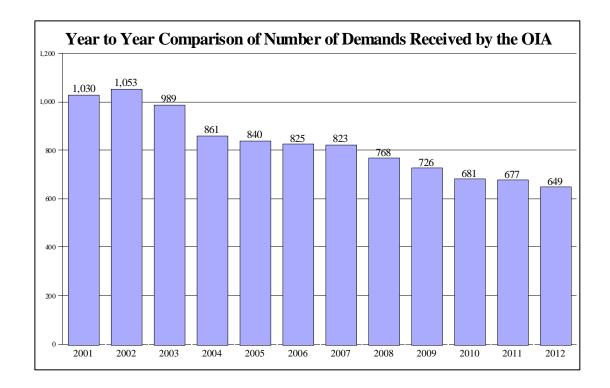
In general, the most common comment concerned obtaining medical records, calling the system of getting them from Kaiser expensive, time consuming, and/or confusing and resulting in incomplete records that differed from those of other counsel. The next most common comment concerned the neutral arbitrator pool and opinions that it should be more diverse. There were five recommendations to eliminate the optional 90 day postponement to select the neutral arbitrator. Finally, the *pro per* claimants once again expressed their frustration in navigating a legal system without a lawyer.

XI. TRENDS AND DATA OVER THE YEARS OF OPERATION OF THE OIA

Using the data that the OIA has published in prior reports, this section considers the operation of the OIA over time, highlighting those elements that have changed as well as those that have remained relatively stable. The data also show the percentage of neutral arbitrators who are retired judges, how neutral arbitrators are selected, the percentage of claimants represented by counsel, and how cases close. All have remained relatively stable. As in the preceding sections, lien cases are only considered in the first three Sections (A, B, and C) and the last (K).

A. The Number of Demands for Arbitration Continues to Decline

The number of demands for arbitrations has declined since 2002. The number reached a high of 1,053 in 2002. As the following chart shows, the sharpest decline occurred between 2003 and 2004 (a decrease of 128), with significant further decreases from 2008 to 2010. In 2012, the OIA received 649, 28 (4%) fewer than in 2011.



While the number of demands declined in Northern California, it actually increased by nine in Southern California.

B. The Number of Neutral Arbitrators Has Stayed Relatively Stable

Even though the number of demands for arbitration has declined, the number of neutral arbitrators has stayed relatively stable, declining in odd numbered years when neutral arbitrators are required to submit updates and increasing the next year. The pool has ranged from 349 at the end of 2000 to 251 in 2011. For the most part, however, the pool has contained between 270 - 310 people and 30 - 40% have been retired judges. It was 272 in 2012 - 8% more than 2011 with 40% retired judges.

The percentage of neutral arbitrators who have served in any given year has dropped with the number of demands, since there are fewer opportunities to serve. It reached a high of 70% in 2003, when the OIA received 989 demands for arbitration and had 287 neutral arbitrators in its pool. For the most part, the percentage of neutral arbitrators who have served in any given year has been 57 - 63%. If the entire time is considered, 92% of the pool in 2012 has served at some time and the average number of selections is 19, or approximately 1.5 appointments a year. The number of neutral arbitrators who have written awards also remained high, ranging from 59 (in 2011 and 2012) to 93 (in 2004). During the OIA's existence, 371 different neutral arbitrators have

 $^{^{76}}$ In 2012, by contrast, there were 340 fewer demands for arbitration but only 15 fewer neutral arbitrators in the pool.

written awards. Equally important, the vast majority of those neutral arbitrators, 68 - 79%, only wrote a single award in any year. This wide spread distribution of work among members of the pool and corresponding lack of concentration protect against "captive" neutrals, a key concern when the OIA was created.

C. Claims Primarily Allege Medical Malpractice

The overwhelming majority of demands for arbitration are, and have always been, claims that allege medical malpractice. This has ranged from 86 to 97%. Benefit claims are generally less than two percent.

D. Twenty-Five Percent of Claimants Do Not Have an Attorney

The percentage of cases with claimants who are not represented by an attorney has generally remained between 20 – 25%, reaching 29% the first year and dropping to 17% in 2004. Dealing with the concerns raised by *pro per* claimants has been a continuing issue for the OIA, the AOB, and neutral arbitrators. Both the AOB and the OIA have revised forms and the "*pro per* hand out" to make them easier for *pro pers* to understand. See Exhibit B, Rule 54.

E. The Parties Select the Neutral Arbitrators by Strike and Rank in Approximately Two Thirds of the Cases

The percentage of neutral arbitrators chosen by strike and rank versus those jointly selected has ranged from 65% (the first year) to 74% (2003). Similarly, the percentage of neutral arbitrators jointly selected who are members of the OIA pool has ranged from 55% (2011) to 82% (2006).⁷⁸

F. Half of the Claimants Use Procedures Contained in OIA Rules and State Law to Delay Selecting the Neutral Arbitrator, While Time to Select Remains Timely

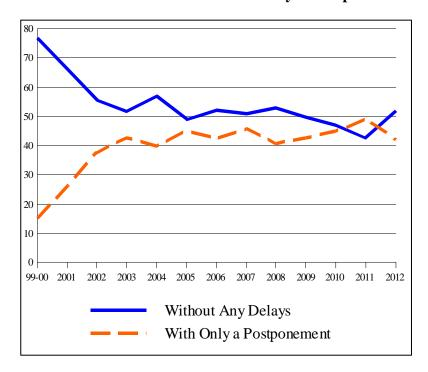
While the number of cases has declined, use of the tools (postponement and disqualification) allowing more time to select a neutral arbitrator has increased. In 2000, only 21% had one or both. Since 2003, 43 - 57% of the cases did. Claimants made almost all of the postponements (4,555 out of 4,577) and the vast majority of disqualifications (740 out of 902). These trends are graphed on the following chart:

⁷⁷The range may actually be smaller because during the early years the OIA categorized a larger percentage of demands as "unknown" when they gave no specifics. Now, Kaiser provides information as to the type of claim being made.

⁷⁸There have only been 12 cases in which the parties had to go to court to have a neutral arbitrator selected.

⁷⁹We also began calling the parties to remind them of the deadline to return the List of Possible Arbitrators. During this call, we remind claimants or their attorneys that they may seek a postponement if they are not able to return their responses by the deadline.

Year to Year Comparison of Percentage of Neutral Arbitrators Selected Without Delay vs. Neutral Arbitrators Selected With Only A Postponement



The length of time to select a neutral arbitrator, however, has remained consistent since 2003: 24 - 26 days for cases with no postponements and 108 - 114 days for cases where the claimants seek a 90 day postponement. The following table compares the differing forms of selecting a neutral arbitrator since 2004.

Year to Year Comparison of No Delay vs. Delays: Percentage and Average Number of Days to Select Neutral Arbitrators

	2004	2005	2006	2007	2008	2009	2010	2011	2012
No delay	24 days 57%	24 days 49%	25 days 53%	25 days 51%	26 days 53%	26 days 50%	25 days 47.7%	25 days 43%	24 days 52%
Only	111 days	111 days	111 days	113 days	114 days	113 days	110 days	111 days	108 days
Postponement	40%	45%	43%	46%	41%	43%	44.9%	49%	42%
Only	51 days	68 days	59 days	72 days	58 days	71 days	80 days	72 days	63 days
Disqual.	1.5%	2.3%	2%	1%	3%	3%	3.5%	2%	2%
Postponement & Disqual	160 days	173 days	171 days	155 days	157 days	165 days	174 days	160 days	175 days
	1.5%	3.7%	2%	2%	3%	4%	3.9%	6%	4%
Total Selections	61 days	70 days	66 days	68 days	67 days	70 days	71 days	75 days	66 days

G. The Parties Consistently Close Most Cases Themselves

The most common way cases close has always been settlement (40-49%). This is followed by cases withdrawn by the claimant (20-28%); cases decided after a hearing (11-16%); and summary judgment (7-14%). The remaining cases were abandoned by the claimant at the beginning or dismissed by the neutral arbitrator. The following table displays the statistics since 2004.

Year to Year Comparison of How Cases Closed

	2004	2005	2006	2007	2008	2009	2010	2011	2012
Settlements	41%	40%	42%	42%	44%	46.5%	44%	44%	44%
Withdrawn	27%	27%	28%	26%	27%	25.6%	25%	26%	26%
Abandoned	4%	4.5%	5%	5%	5%	4.3%	4%	3%	3%
Dismissed	4%	2%	3%	3%	3%	2.4%	3%	4%	3%
Summary Judgment	8%	9%	8%	10.5%	8%	7%	11%	11%	11%
Awards	16%	16%	13%	13.5%	13%	13%	12%	11%	13%

H. The Results After a Hearing

In those cases in which the claimant won after a hearing, the awards have ranged from a single dollar to nearly \$9,000,000. The average is \$394,436. Because the number of cases in any given year is small, the average can fluctuate quite a bit from year to year. The lowest average, \$156,001, occurred in 2001, when the largest award was just over \$1,000,000. The largest average, \$823,692, is in 2011, which had an award of \$8,973,836.

After 2000, the percentage of cases in which members prevailed after a hearing ranges from 29% (2009)⁸⁰ to 43% (2002 and 2005). In 2012, 33% of members prevailed in non-lien cases.

I. Cases Close in Less Than A Year

For the most part, the length of time for cases to close has been stable, with a slight tendency to increase slowly over the years. This can be seen by looking at the averages for all cases, regardless of the type of closure. The average for all cases (which is the least susceptible to the influence of a single old case closing in a year) was 319 days in 2003 and reached 357 days in 2009.

Year to Year Comparison of Average Number of Days to Close, by Disposition

	2004	2005	2006	2007	2008	2009	2010	2011	2012
Settlements	320 days	311 days	325 days	337 days	340 days	375 days	341 days	326 days	330 days
Withdrawn	247 days	254 days	262 days	242 days	227 days	234 days	242 days	268 days	240 days
Summary Judgment	355 days	377 days	355 days	333 days	324 days	366 days	351 days	346 days	343 days
Awards	456 days	470 days	533 days	520 days	455 days	503 days	483 days	555 days	558 days
All Cases	326 days	330 days	342 days	336 days	325 days	357 days	336 days	339 days	340 days

The OIA closely follows each case that is still open after 15 months to make sure that the case is not drifting. Because of this type of diligence by the neutral arbitrators and the OIA, only 39 cases – less than half of one percent – have closed late.

⁸⁰In 2009, lien cases were included and all of those cases were decided in Kaiser's favor. If the 15 lien cases were excluded, members prevailed after a hearing 34% of the time in cases they brought.

J. Claimants Shift Cost of Arbitration to Kaiser in Vast Majority of Cases

California law provides that, absent any other arrangement by the parties, the fees of the neutral arbitrator will be split evenly between the parties. The OIA *Rules*, however, provide several ways to shift those fees to Kaiser and most claimants use them. Thus, Kaiser has paid all of the neutral arbitrators' fees in 81 – 88% of the cases. This is done most easily, and most commonly, by the claimants signing a form and agreeing not to use party arbitrators. Each year, however, in 5 – 10% of the cases, the claimants have requested a waiver based on financial hardship, which also exempts them from paying the \$150 filing fee or giving up the right to party arbitrators. In addition, a waiver created in 2003 by the California Legislature allows claimants who meet certain tests to avoid the \$150 filing fee. While some claimants file for both waivers, others request only that the \$150 fee be waived, relying on the standard forms to shift the neutral arbitrators' fees to Kaiser.

K. Neutral Arbitrators and the OIA System Consistently Receive Positive Evaluations

Since 2000, the OIA has been sending out evaluations to the parties of the neutral arbitrators and the OIA. The evaluations ask, among other things, whether the neutral arbitrator treated the parties with respect, explained the process, and understood the facts and whether the parties would recommend the arbitrator to others. The responses to the evaluations have generally been quite positive, especially from the attorneys. For them, the average for most questions range between 4.2 and 4.9, quite close to 5 (on a 1-5 range). The differences between years are quite small, while the modes and medians are 5. This means that the most common response is the most positive. Fewer *pro per* claimants return the evaluations, and thus the average responses are more susceptible to a few lower rated evaluations. The numbers are traditionally lower than responses from attorneys.

The OIA began asking neutral arbitrators to evaluate the OIA system in 2000. The questions ask them to identify whether particular features are useful or not, whether the OIA is helpful or responsive, and to compare the OIA system with the court system. The neutral arbitrators' evaluations have always been positive. The percent response rate averages in the 80s. Ninety-eight percent of the neutral arbitrators and 91% of the parties who answer the question rated the OIA system as good as or better than the state court system in 2012.

⁸¹Unlike California Superior Courts, the filing fee has not increased during the OIA's operation.

⁸²For example, an average would change from 4.7 to 4.8 or 4.6.

⁸³In 2012, for example, only 11 responded.

XII. THE ROLE OF THE ARBITRATION OVERSIGHT BOARD

A. Membership

The Arbitration Oversight Board (AOB) is chaired by David Werdegar, M.D. M.P.H. Dr. Werdegar is the former director of California's Office of Statewide Health Planning and Development and is Professor of Family and Community Medicine, *Emeritus*, at the University of California, San Francisco, School of Medicine. The Vice-Chair of the AOB is Cornelius Hopper, M.D., Vice President for Health Affairs, *Emeritus*, of the University of California System.

The membership of the AOB is a distinguished one. There are eleven board members, besides the two officers. The members represent various stakeholders in the system, such as Kaiser Health Plan members, employers, labor, plaintiff bar, defense bar, physicians, and hospital staff. There are also outstanding public members. Only four of the thirteen are attorneys. No more than four may be Kaiser affiliated. Changing the *Rules* requires the agreement of two-thirds of all the members of the AOB, as well as a majority of the non-Kaiser related board members.

The members are, in alphabetical order:

Doris Cheng, medical malpractice attorney representing plaintiffs, San Francisco.

Lark Galloway-Gilliam, MPA, Executive Director, Community Health Councils, Inc., Los Angeles.

Bruce R. Merl, M.D., Director of The Permanente Medical-Legal/Risk Management/Patient Safety Group, Oakland.

Rosemary Manchester, MBA, a member of Kaiser for many years, Sebastopol.

Kenneth Pivo, medical malpractice attorney representing respondents, Costa Mesa.

Honorable Cruz Reynoso, Professor of Law Emeritus, King Hall School of Law, University of California, Davis, and former California Supreme Court Justice, Davis.

Charles Sabatino, Vice-President, Claims, Kaiser Foundation Health Plan, Oakland.

Richard J. Spinello, Executive Director of Financial Risk and Insurance, CHOC Children's Hospital, Orange.

Al Ybarra, a former Secretary-Treasurer, Orange County Central Labor Council, AFL-CIO, Orange.

Donna L. Yee, MSW, Ph.D., Chief Executive Officer of the Asian Community Center of Sacramento Valley, Sacramento.

Steven R. Zatkin, retired Senior Vice President and General Counsel, Kaiser Foundation Health Plan, Inc. and Kaiser Foundation Hospitals.⁸⁴

B. Activities

The AOB takes an active role. It meets quarterly to review operation of the OIA and receive reports from OIA staff. This includes quarterly reports of statistics similar to those included in the annual reports.

The AOB amended Rules 21.d and 39.d to correctly state that, in lien cases, the Kaiser member has the unilateral right to a 90 day postponement and that Kaiser is responsible for sending a redacted award to the OIA. See Exhibit B, Rules 21.d and 39.d.

During 2012, the AOB had several discussions concerning the OIA's disclosures that are contained on its website, the ease in using them, and the benefits and disadvantages of changing them. It is also considered an analysis of the neutral arbitrators who had served on a case in the past three years. It discussed how The Affordable Care Act would affect Kaiser and medical dispute resolution.

The AOB also reviews the draft annual report and comments upon it. Exhibit K is the AOB Comments on the Annual Report for 2012.

XIII. CONCLUSION

This report describes a mature arbitration system, though one continuously subject to further improvement. This report shows the goals of a fair, timely, low cost arbitration system that protects the privacy interests of the parties are being met.

Timeliness is the easiest to measure. The time to select a neutral arbitrator and to go through the arbitration process is many times faster than the pre-OIA system, and delay has

⁸⁴Mr. Zatkin joined the AOB in 2012.

largely disappeared as an issue. The fact that in 2012 only one case closed after its time limit is good evidence that the arbitration process meets expectations of timeliness.

Cost is an area the OIA measures. The \$150 filing fee is lower than court filing fees (other than small claims) and can be waived. In 85% of the cases with neutral arbitrator fees that began after January 1, 2003 and ended in 2012, the fees were paid by Kaiser.

The OIA continues to protect the confidentiality of the parties in this system. The OIA publishes information about cases on its website in response to California law, but no names of individual claimants or respondents are included, only corporate entities.

Finally, the *Rules* and OIA procedures seek to promote fairness in the arbitration process and in its outcomes.

A large number of individuals serve as neutral arbitrators. This includes a large number who preside over hearings. Spreading the work helps reduce the possibility of neutral arbitrators being dependent upon Kaiser for work.

The *Rules* give both parties the power to determine who their neutral arbitrator will be – or at least who their neutral arbitrator will not be. The OIA gives both parties identical information about the neutral arbitrators. This includes evaluations of the neutral arbitrators by the parties in earlier cases and redacted awards. The parties can jointly select anyone who agrees to follow the *Rules* and either party can timely disqualify neutral arbitrators after the selection.

The California Legislature and the Judicial Council have decided that disclosures about organizations involved in arbitrations helps promote fairer arbitrations. The OIA posts this information on its website for all to see and helps the neutral arbitrators comply with their obligations. The amount of information available to the parties and the public has increased dramatically over the years.

The composition of the pool of neutral arbitrators includes those who have plaintiff's side experience and those who have defendant's side experience. Ninety-four percent report medical malpractice experience.

The system is easier than a court system to access: the filing fee is only \$150, no particular forms are required to demand arbitration, most documents can be faxed or emailed to the OIA (or arbitrators), many parties communicate by email, and the neutral arbitrators' fees can be, and generally are, paid by Kaiser.

The OIA is evaluated by neutral arbitrators and the parties at the conclusion of cases. Almost all who answered rated it better than or as good as Superior Court.

The OIA reports to the AOB regularly about the arbitration process.

The OIA publishes this report on the internet and sends a copy to the California Legislature and others who ask for it. The annual reports provide more information about its arbitrations than any other arbitration system provides about its arbitrations. The wealth of this information was recognized by the National Academy of Science's Committee on Science Technology and the Law when it requested the Independent Administrator participate in its session on medical malpractice arbitration.